



FACT ВООК 2004



Wallace Community College



Preface

The Office of Planning and Institutional Research is proud to present the sixth edition of the *Wallace Community College Fact Book*. The purpose of the *Fact Book* is to provide comprehensive information and easy access to the most frequently requested data about the College. It can be used for planning, decision-making, policy formation, and as a public relations tool.

The *Fact Book* is an annual publication which provides data for the previous academic year and is produced during the fall semester. As you review and use this publication, please make a note of items that you feel should be added or deleted. Continued improvement is the goal, and current and future publications of the *Fact Book* will reflect suggestions for change.

Much of the information contained in the *Fact Book* is extracted from administrative reports produced on an annual basis by the MIS Department. I appreciate the expert assistance and cooperation received from Mr. Frank Barefield, MIS Director.

Shana Gartlan

Shana Gartlan, J.D., Esq. Director, Planning and Research

WALLACE COMMUNITY COLLEGE FACT BOOK

Table of Contents

General Information	3
Institutional Effectiveness	11
Administration	15
Faculty and Staff	21
Enrollment	31
Degree and Certificate Programs	53
Resources, Services, and Facilities	61
Budget and Financial Information	71





GENERAL INFORMATION

Table of Contents

Facts and Figures Summary	4
College Profile	5
Highlights of the College	5
History of the College	7
Institutional and Professional Accreditation	9
Program Offerings	10



FACTS AND FIGURES SUMMARY- FALL 2004

CAMPUS SIZE

Wallace Campus	215 acres
Sparks Campus	27 acres

EDUCATIONAL OPTIONS

Associates in Arts Associate in Science Associate in Applied Science Program Certificate Short Program Certificate

TECHNICAL PROGRAMS

Air Conditioning/Refrigeration Auto Body Repair Automotive Technology Business and Office Information Accounting Technology **Computer Applications** Office Administration Supervision Management Cabinetmaking/Carpentry **Computer Information Science Computer Applications** Computer Programming Internet Technology Cosmetology Drafting and Design Technology Electrical Technology **Emergency Medical Services** Paramedic Industrial Electronics Technology **Computer Electronics** Industrial Maintenance Technology Machine Tool Technology Masonry Medical Assisting Medical Transcription Nursing Phlebotomy Physical Therapy Assistant Plumbing Radiologic Technology **Respiratory Therapist** Small Engine Repair Upholstery Welding

INSTRUCTIONAL AREAS

Academic Affairs Health Sciences Career Technical Instruction

TOTAL OPERATING BUDGET

\$29 million

TUITION AND FEES

In-state \$72 per semester hour Out-of-state \$144 per semester hour Internet \$90 per semester hour

STUDENTS

Fall 2004 Enrollment	
Credit students	3692
Non-credit students	1406

COURSE LOAD

Full-time Enrollment	2099
Part-time Enrollment	1593

DOMICILE

In-state Enrollment	96%
Out-of-state Enrollment	4%

MINORITY ENROLLMENT

African American	26.1%
Asian American	1.4%
Hispanic American	1.2%
Native American	.4%
Other	.8%
Total Minority Enrollment	29.9%

GENDER

Female	57%
Male	43%

FINANCIAL AID

Students Receiving Aid (64%) 2345 Financial Aid Awards given 4660 Financial Aid awarded \$7.8 million

COLLEGE PROFILE

Wallace Community College (WCC) is a public, two-year college serving Barbour, Bullock, Coffee, Dale, Geneva, Henry, Houston, Pike, and Russell counties and the contiguous counties in Georgia and northwest Florida. The College has two campusesthe Wallace Campus in Dothan and the Sparks Campus in Eufaula. Additionally, the College offers classes at a center in Fort Rucker and provides skills training at correctional facilities in Clayton and Clio, Alabama. The College offers programs in academics, allied health and nursing, and career and technical fields. WCC also provides opportunities not only to the residents of its service area but to anyone who has access to the Internet through numerous distance education courses.

Moreover, the College provides programs through our Adult Education and Workforce Development departments. These programs include courses in GED Preparation, English as a Second Language, non-credit and continuing education short courses, and custom-designed, short-term training for local businesses and industries. As a licensed Work Keys Service Center, WCC enables business and industry partners to better match the requirements of their job openings to the skills of their job applicants.

HIGHLIGHTS OF THE COLLEGE

- Celebrated the grand re-opening of the newly renovated Science Building in September 2004. The total cost of renovation was approximately \$2.5 million.
- Received \$600,000 in federal funds from the Federal Omnibus Appropriations Act, which passed Congress on November 20. Funding was provided for "Teaching for the Future Initiative," "Southeast Alabama Workforce Readiness Project," and the "Southeast Alabama Nursing Education Initiative."
- Launched a new image campaign by updating the College's original W logo with a subtle change in traditional colors. The new logo is an intertwined serif-type W encircled with new colors of maroon and pewter and was implemented to introduce the new image to the public.
- Received a \$1.8 million grant through the federal Strengthening Institutions Program, more commonly known as Title III. The grant will be disbursed over a five-year period and will aid the College in improving instruction through technology integration.
- Hosted the ACCC State Tournament in Dothan.
- Honored WCC student, Blair Potter, named softball's Player of the Year by the Alabama Sportswriters Association, the highest honor bestowed upon an athlete in the Alabama Community College Conference. She was presented with a proclamation by the Alabama State Board of Education for her accomplishment.

- Celebrated with the Lady Govs who closed the 2005 season with a 47-6 record, were ranked eighth in the nation, and have won 60 consecutive conference games dating back three years.
- Partnered with SunSouth Bank to award ten \$500 scholarships to deserving single mothers who are pursuing higher education.
- Implemented a GED Scholarship Plan to assist 45 students with furthering their college education.
- Provided services to over 1400 adult GED students in 12 site locations, increased funding for the Adult Education program, and increased ESL course offerings.
- Served a total of 3916 participants through some service of the Workforce Development department.
- Received a \$2.9 million award to continue funding for Student Support Services at the College.
- Replaced aged college vehicles with newer ones and gained the addition of a 45 passenger bus for student transportation.
- Chartered three new student organizations (Respiratory Therapy for Better Living, Sigma Kappa Delta, and the Elite Club).
- Implemented online publication of Personnel Handbook, online employment application, and other administrative College documents.
- Increased print advertising, expanded student success stories submitted to media, and submitted more than 665 news articles for publication.
- Assisted LRC patrons with approximately 9000 reference assists during this academic year, and the LRC System Homepage was added WCC's website for added student convenience.
- 100% of WCC graduates desiring employment in nursing were employed within six months of graduation.
- 100% of graduates from the Radiologic Technology field were employed in the field *and* were certified on the first attempt.
- Recognized for the highest first-time pass rate among all Paramedic Programs in the State of Alabama.
- Hosted "Groundwater Day" for over 2,000 fourth-grade students in two separate sessions for both Houston and Dale Counties.
- Initiated a "design-build" project for the renovation of Cunningham Hall and "owner build" projects for the construction of an Athletic Field House and Press Box resulting in a total savings for the College of \$340,000.
- Acquired an additional 3.5 acres of property for the College's future parking expansion.

HISTORY OF THE COLLEGE

In 1997, the Alabama State Board of Education and the Alabama Commission on Higher Education (ACHE) approved the proposed merger of Alabama Aviation and Technical College and George C. Wallace Community College. Following approval by these agencies, the College hosted a substantive change visit by the Commission on Colleges of the Southern Association of Colleges and Schools (SACS) in September 1998. The Commission granted final approval of the consolidation of the two institutions in December 1998.

In March 1999, the merger process between Sparks State Technical College and George C. Wallace Community College was initiated. By October 1999, both the Alabama State Board of Education and ACHE had approved the merger. A substantive change visit by the Commission on Colleges of SACS was conducted in January 2000 and final SACS approval of the consolidation received in June 2000. In December 2002, Wallace Community College began the process of separation from the Aviation Campus in Ozark. In December 2002, the Chancellor of the Alabama College System announced the process of realignment of the Aviation Campus with the former Enterprise State Junior College; the realignment was completed in 2003. Brief histories of the Wallace Campus, Sparks Campus, and the Fort Rucker Center follow.

Wallace Campus

The George C. Wallace State Technical Trade School was established by the Alabama Regional Trade School Act of 1947. The first students, 13 in all, enrolled in the school's Sheet Metal program in January 1949. In 1955, the name of the institution was changed to George C. Wallace State Vocational Trade School. On May 3, 1963, the Alabama State Legislature decreed that a junior college be developed on the technical school site, and the institution became George C. Wallace State Technical Junior College. In response to a recommendation by the Southern Association of Colleges and Schools, the technical school and junior college were united in 1969 to form South Alabama's first comprehensive community college. The Commission on Colleges of the Southern Association of Colleges and Schools accredited George C. Wallace State Community College to award associate degrees and certificates in 1969; accreditation was reaffirmed in 1973, 1984, 1994, and 2002.

Sparks Campus

Sparks State Technical School, named for former Alabama Governor Chauncey Sparks, began operating on July 6, 1966, with an enrollment of 44 students. In 1968, the name was changed to Sparks State Technical Institute. With the offering of the associate in applied technology degree in 1974, the name became Sparks State Technical College, and the College was accredited by the Commission on Occupational Education Institutions (COEI) of the Southern Association of Colleges and Schools. Since that time, COEI has evolved into the Council on Occupational Education (COE), a national accrediting agency for technical institutions. The College was reaffirmed for COE accreditation in 1998. Sparks also provides correctional education programs at Easterling Correctional Facility in Clio, Alabama, and Ventress Correctional Facility in Clayton, Alabama.

Fort Rucker Center

In 1989, Wallace Community College began offering classes at the center located in Fort Rucker, Alabama. Technical programs for college credit are available to service members, their spouses and eligible dependents, retired military service members, civil service employees, reservists, and the general public. Fort Rucker Center programs are approved by the Department of Veterans Affairs (VA). Service members are awarded credit for military service schools in accordance with recommendations published by the American Council on Education in *A Guide to the Evaluation of Educational Experiences in the Armed Services*.



Institutional and Professional Accreditation

Wallace Community College is accredited by the Commission on Colleges of the Southern Association of Colleges and Schools to award Associate degrees and certificates.

Accrediting Agency	Program	Award(s)
The Commission on Accreditation of Allied Health Education Programs (CAAHEP) Committee on Accreditation of Educational Programs for the EMS Professions (CoAEMSP)	Emergency Medical Services-Paramedic	AAS, Certificate
The Commission on Accreditation of Allied Health Education Programs (CAAHEP) Committee on Accreditation for Medical Assistant Education	Medical Assisting	AAS
Joint Review Committee on Education in Radiologic Technology	Medical Radiologic Technology	AAS
National League for Nursing Accrediting Commission (NLNAC)	Nursing ADN/LPN	AAS, Certificate
Commission on Accreditation in Physical Therapy Education (CAPTE)	Physical Therapist Assistant	AAS
Commission on Accreditation of Allied Health Education Programs (CAAHEP) Committee on Accreditation for Respiratory Care (CoARC)	Respiratory Therapist Program	AAS
National Automotive Technicians Education Foundation (NATEF)/Automotive Service Excellence (ASE)	Automotive Technology	AAS



Wallace Community College

2004 Career/Technical Program Offerings

PROGRAM	WAL	LACE	SPA	RKS		T. CKER	EASTE	RLING	VENT	TRESS
	D	Ν	D	Ν	D	Ν	D	Ν	D	Ν
Accounting Technology	Χ	X	Χ	X						
Air Conditioning/Refrigeration	Χ	X	X						X	
Auto Body Repair			Χ							
Automotive Technology	Χ									
Cabinetmaking/Carpentry	Χ	X	X				X			
Child Development	Χ	X		X						
Computer Information Science	Х	X	Х	Х						
Cosmetology	Χ	X	Χ		Х					
Cosmetology Instructor			Χ							
Training										
Cosmetology Nail Tech	Χ		Χ		Х					
Drafting and Design	Χ	Х	Х				X			
Technology										
Electrical Technology	Х	X	Χ				X			
Emergency Medical Services	Χ	X								
Industrial Electronics	Х	Х	Х							
Technology										
Industrial Maintenance	Χ		Χ							
Machine Tool Technology		X								
Masonry			Χ				X			
Medical Assisting	Χ									
Medical Transcription	Х									
Nursing, ADN	Х									
Nursing, LPN	Х	X	Χ		Х					
Office Administration	Х	Х	Χ	Х						
Physical Therapist Assistant	Х									
Plumbing							X			
Radiologic Technology	Χ									
Respiratory Therapist	Χ									
Small Engine Repair		Х							X	
Upholstery		Х								
Welding Technology	Х		Х							

LEGEND: D-Day Offering N-Night Offering

INSTITUTIONAL EFFECTIVENESS

Table of Contents

Statement of Vision	12
Statement of Values	12
Statement of Mission	
Statement of Role and Scope	13
Institutional Goals	



STATEMENT OF VISION

George C. Wallace Community College will be a leading community college, nationally recognized for excellence and innovation in education and student success. The College will be the primary choice of citizens preparing for the job market, seeking an associate or advanced degree, and/or pursuing career advancement or personal development. College partnerships with area schools, business and industry, and governmental agencies will contribute to an educational system that enhances economic development and quality of life in the region.

STATEMENT OF VALUES

George C. Wallace Community College respects the diversity of its student body and recognizes the worth and potential of each student. Therefore, the College affirms the following values:

Commitment to Students

Belief in providing quality, accessible instruction, resources, and support services to enhance the growth and development of students.

Commitment to Faculty and Staff

Belief in the importance of providing a work and learning environment characterized by integrity, clear communications, open exchange of ideas, involvement in decision making, and respect for all individuals.

Commitment to Community

Belief in enhancing the economic vitality and quality of life for all citizens of the community.

Commitment to Diversity

Belief in acknowledging and respecting the diversity of the community.

Commitment to Excellence

Belief in the pursuit of excellence in all College programs and services.

STATEMENT OF MISSION

George C. Wallace Community College, a comprehensive community college, seeks to provide accessible quality educational opportunities, promote economic growth, and enhance the quality of life of its constituents.

STATEMENT OF ROLE AND SCOPE

The College fulfills its mission through a clearly defined set of programs and services that include the following:

College-level Credit Programs

The College offers credit courses leading to associate degrees and certificates in career/technical fields and transfer majors.

Continuing Education Programs

The College provides professional and personal development opportunities for individuals, agencies, and business and industry.

Economic Development Programs

The College provides workforce training for new and expanding industries and assists in recruiting business and industry to the region.

Student Development Programs and Services

The College offers programs and services to enrolled and prospective students to enhance their opportunities for success and their potential for personal, educational, and professional growth.

Support Programs and Services

The College provides recruitment, evaluation, counseling, and instructional programs and services that increase access and opportunities for success for students not traditionally served by higher education.

INSTITUTIONAL GOALS

- 1. Develop, enhance, and revise curricula to meet the needs of the community.
- 2. Promote learning through excellence in teaching, support services, and instructional delivery systems.
- 3. Ensure access and diversity throughout the College.
- 4. Provide a quality environment for learning and work through open communication, professional development, and support services.
- 5. Provide quality facilities and equipment to support College programs and services.
- 6. Refine processes and procedures to enhance quality, demonstrate effectiveness, and ensure accountability.

- 7. Seek additional resources to support the College mission.
- 8. Maximize productivity and efficiency through the allocation of available resources.
- 9. Expand collaborations and partnerships to promote progress in the region.
- 10. Strengthen community ownership of and support for the College.



ADMINISTRATION

Table of Contents

President of Wallace Community College	16
Administration and Control	17
Administrative Council	18
Instructional Division	18
Instructional Support Programs	19



PRESIDENTS OF WALLACE COMMUNITY COLLEGE



Dr. Phillip J. Hamm 1955-1962

Mr. George Grimsley Acting President 1962-1966

Dr. Phillip J. Hamm 1966-1980

Mr. George Grimsley Acting President 1980

Dr. Nathan Hodges 1980-1991

Dr. Imogene Mixson Acting President 1991

Dr. Larry Beaty 1991-1998

Mr. Johnny Joyner Acting President 1998-1999

Dr. Linda C. Young 1999-Present

Dr. Young is the fifth President of the Wallace Community College. Dr. Young began her college studies at Enterprise State Junior College and later received her bachelor's and master's degrees from Troy State University and a doctorate from Auburn University.

Devoting her life to education, she worked 2 1/2 years in K-12 and 30 years in Alabama's two-year college system. She worked at Enterprise State Junior College in a variety of jobs, at the Department of Postsecondary Education as Executive Assistant to the Chancellor, and at Lurleen B. Wallace Junior College in Andalusia as Dean of Academic Affairs. In 1988, she was appointed president of Sparks State Technical College in Eufaula. With that appointment, she became the first female in Alabama history to head a technical college. In 1999 Sparks merged with Wallace Community College, and Dr. Young was appointed president of the newly merged institution. Wallace Community College has instructional sites in Dothan, Eufaula, Fort Rucker, and the two prisons in Barbour County.

Dr. Young considers herself an advocate for regionalism and workforce development. As such, she serves in a number of civic organizations, professional associations, and advisory groups, where she has received many accolades from her peers. She has served as president of the Eufaula/Barbour County Chamber of Commerce and the Greater Barbour County United Way. She is a graduate of the 2000 Class of Leadership Alabama and currently serves on its board of directors. She also currently serves as a member of the Alabama Technology Network Board of Directors, the Colonial Bank Board of Directors, the Alabama Industrial Development and Training Institute (AIDT) Advisory Council, the Dothan Area Chamber of Commerce Executive Committee and Board of Directors, the Ozark Economic Development Advisory Board, the Fort Rucker-Wiregrass Chapter of the Association of the United States Army (AUSA) Board, the Bevill Center for Electronics Technology Board of Advisors, the Alabama Partnership for Children, and Wiregrass Forum. In 2001, she was named a Paul Harris Fellow by the Eufaula Rotary Club, one of the highest honors a Rotarian can receive. Governor Bob Riley appointed her to his Education Spending Commission and to the Alabama Workforce Planning Council. Wallace Community College is under the control of the State Board of Education. The President of the College is directly responsible to the State Board of Education through the Chancellor of the Alabama College System, Dr. Roy Johnson.

ADMINISTRATION AND CONTROL

ALABAMA STATE BOARD OF EDUCATION

Governor Bob Riley President

First District	Mr. Randy McKilnney P. O. Box 2999 Gulf Shores, AL 36547
Second District	Ms. Betty Peters 3507 Huntington Place Dothan, AL 36303
Third District	Ms. Stephanie W. Bell 3218 Lancaster Lane Montgomery, AL 36106
Fourth District	Dr. Ethel H. Hall 7125 Westmoreland Drive Fairfield, AL 35064
Fifth District	Ms. Ella B. Bell 2634 Airwood Drive Montgomery, AL 36108
Sixth District	Mr. David F. Byers, Jr. 2 Metroplex Drive, Suite 111 Birmingham, AL 35209
Seventh District	Ms. Sandra Ray Vice President 2008 University Blvd. Tuscaloosa, AL 35401
Eighth District	Dr. Mary Jane Caylor P. O. Box 18903 Huntsville, AL 35804

ADMINISTRATIVE COUNCIL

Linda C. Young Eva Sasser	President Executive Assistant to the President and Dean of Institutional Effectiveness
Mike Babb	Dean of Instructional Support Services
H. Lynn Bell	Dean of Business Affairs
John Fergus	Dean of Instructional Affairs
Kay Roney	Dean of Institutional Advancement
Jackie Screws	Dean of Student Affairs and Sparks Campus
Mark Shope	Dean of Student Development and Wallace Campus

Campus Deans/Center Directors

Jackie Screws	Campus Dean of Sparks Campus
Mark Shope	Campus Dean of Wallace Campus
Kathy Davis	Interim Director of Fort Rucker Center

INSTRUCTIONAL DIVISION

Instructional Coordinators

Kathy Buntin	Health Sciences
Angie Livingston	Applied Technologies and the Arts
Shannon Thomas	Humanities and the Sciences

Division Directors

Bates Gilmore Jackie Spivey Earl Jernigan Billie Faye Bush Linda York Jim Kinney Gwyn Galloway Tony Holland Ralph Purvis Allied Health Associate Degree Nursing Business and Related Technologies Commercial and Construction Technologies Humanities Mathematics and Electronic Technologies Practical Nursing Sciences and Manufacturing Technologies The Arts and Behavioral Sciences

*As of Fall 2004

INSTRUCTIONAL SUPPORT

Adult Education	
Lynn Ivey	Supervisor
<u>Athletics</u>	
Gene Dews	Athletic Director
Corporate and Continuing Education	
Amy Brabham	Coordinator
Learning Resources Center	
Megan Johnson Clara Martin	LRC Director (Wallace) LRC Director (Sparks)
Maintenance/Custodial	
Tom Sizemore	Director
MIS and Distance Education	
Frank Barefield	Director
<u>Personnel</u>	
Betty Roberts	Director
Public Relations and Marketing	
Sally Buchanan	Director
*As of Fall 2004	

Student Affairs

Brenda Barnes Erma Perry Assistant Dean, Student Affairs Financial Aid Director

Student Support Services Programs

Mickey Baker Lisa Adams-Horsley Jeanette Baxley Linda Watson Student Support Services Director (Sparks) Student Support Services Director (Wallace) Talent Search Director (Sparks) Upward Bound Director (Sparks)

Workforce Development

Janet Ormond

Director, Work Keys Services



*As of Fall 2004

Faculty and Staff

Table of Contents

Full-Time Faculty Profile	22
Full-Time Faculty/Administrator Profile	23
Faculty/Staff Age Distribution	25
Employees by Pay Schedule	26
Full-Time Employee by Degree/Diploma Obtained	27
Alabama College System Chancellor's Awards, 1997-2004	28
Faculty and Staff Awards	29
Faculty and Staff Offices Held	29

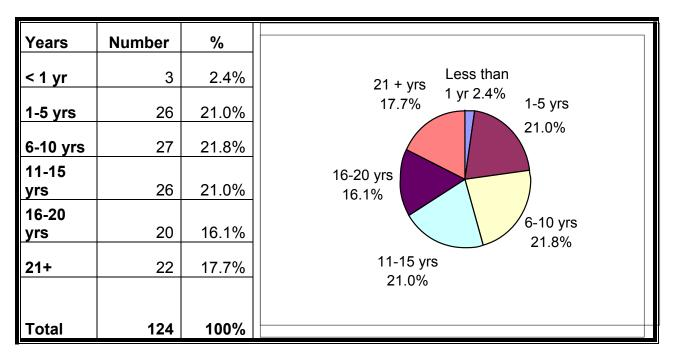


FULL-TIME FACULTY PROFILE FALL 2004

Credential	Number	%	High School
Doctorate	10	8.1%	Diploma
Masters	77	62.1%	Associate
Bachelors	23	18.5%	Bachelors
Associate	9	7.3%	
Diploma	3	2.4%	Masters
High School	2	1.6%	Doctorate
			0% 20% 40% 60% 80%
Total	124	100%	

Full-Time Faculty by Credential





FULL-TIME FACULTY/ADMINISTRATOR PROFILE FALL 2004

ETHNIC DISTRIBUTION

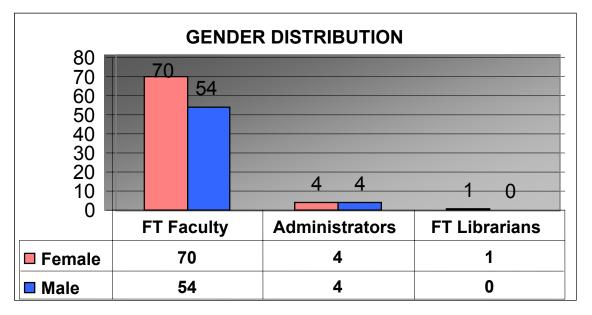
CATEGORY	BLACK		HISPANIC		WHITE		TOTAL
	Number	Percent	Number	Percent	Number	Percent	
Full-Time Faculty	9	7.3%	0	0%	115	92.7%	124
Administrators	1	12.5%	0	0%	7	87.5%	8
Librarians	0	0%	0	0%	1	100%	1
Total	10	7.5%	0	0%	123	92.5%	133

HIGHEST DEGREE DISTRIBUTION

CATEGORY	DOCTORATE	SIXTH YEAR	MASTERS	BACHELORS	ASSOCIATE	TECH/ DIPL	OTHER	TOTAL
Full-Time Faculty	10	1	76	23	9	3	2	124
Administrators	4	0	4	0	0	0	0	8
Librarians	0	0	1	0	0	0	0	1
Total	14	1	81	23	9	3	2	133
Percent of Total	10.5%	.7%	60.9%	17.3%	6.8%	2.3%	1.5%	100%

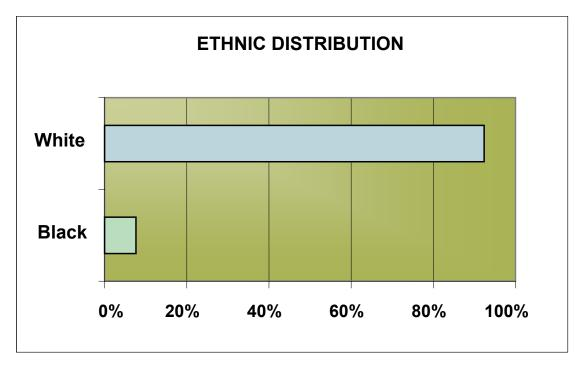
GENDER DISTRIBUTION

CATEGORY	MALE		FEMALE		TOTAL
	NUMBER	PERCENT	NUMBER	PERCENT	
Full-Time Faculty	54	43.5%	70	56.5%	124
Administrators	4	50%	4	50%	8
Librarians	0	0%	1	100%	1
Total	58	43.6%	75	56.4%	133



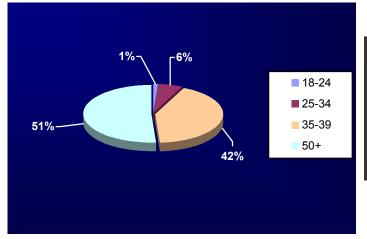
FULL-TIME FACULTY/ADMINISTRATORS

FULL-TIME FACULTY/ADMINISTRATORS



FACULTY/STAFF AGE DISTRIBUTION

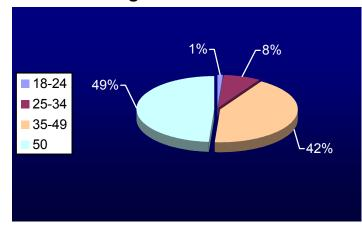
Full-Time Faculty Age Distribution



127 Faculty

FULL TIME FACULTY AGE GROUPS									
	18-24 25-34 35-49 50								
Number	1	8	53	65					
Percent	1%	6%	42%	51%					

Full-Time Employees Age Distribution



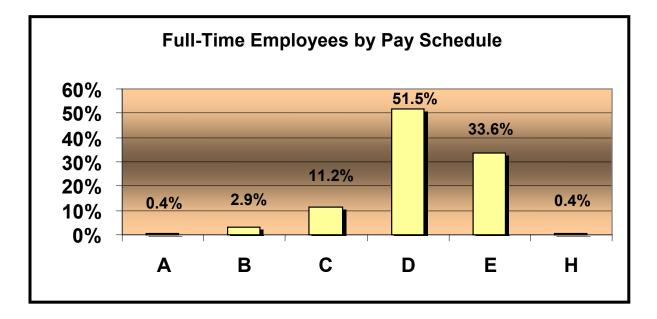
241 FT Employees

FT EMPLOYEE AGE GROUPS							
18-24 25-34 35-49 +50							
Number	2	20	102	117			
Percent	1%	8%	42%	49%			

Employees by Pay Schedule

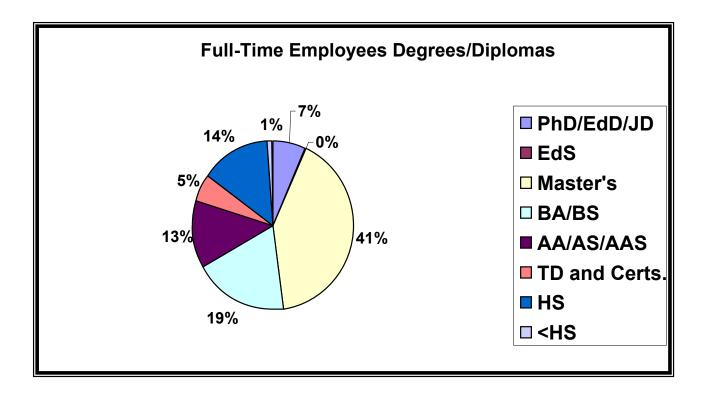
Distribution by Gender					
Schedule	Male	Female	Total		
Α	0	1	1		
В	4	3	7		
С	8	19	27		
D	54	70	124		
E	19	62	81		
Н	0	1	1		
Total	85	156	241		

Distribution by Ethnicity					
Schedule	Black	Hispanic	White	Total	
Α	0	0	1	1	
В	1	0	6	7	
С	7	0	20	27	
D	9	0	115	124	
E	20	2	59	81	
н	0	0	1	1	
Total	37	2	202	241	
Percentage	15%	1%	84%	100%	



FULL-TIME EMPLOYEES BY DEGREE/DIPLOMA OBTAINED FALL 2004

Degree/Diploma	Number	Percent
Less than High School (<hs)< td=""><td>3</td><td>1.2%</td></hs)<>	3	1.2%
High School (HS)	33	13.7%
Technical Diploma (TD)	13	5.4%
Associate Degree (AD)	31	12.9%
Bachelor's Degree (BA/BS)	46	19.1%
Master's Degree (MA/MS)	98	40.7%
Education Specialist (EdS)	1	.4%
Doctorate (EdD/PhD/JD)	16	6.6%
Total	241	100%



ALABAMA COLLEGE SYSTEM CHANCELLOR'S AWARDS, 1999-2004 WALLACE COMMUNITY COLLEGE NOMINEES

	1999	2000	2001	
ADMINISTRATOR	Tellis Copeland	John Fergus	Dr. Mike Babb	
ACADEMIC FACULTY	Tara Estes		Dr. Jim Kinney	
TECHNICAL FACULTY	Tom Paramore	Cindy Eller	C. Wayne Bynum	
SUPPORT STAFF	Diane Ethridge Jim Roberson		Cornelia Turner	
	2002	2003	2004	
ADMINISTRATOR	2002 Jane Boyette	2003 Vickie Williams	2004 Dr. Eva Sasser	
ADMINISTRATOR ACADEMIC FACULTY				
	Jane Boyette	Vickie Williams	Dr. Eva Sasser	

CHANCELLOR'S AWARD STATE WINNERS 1987-2004

1987	Mina Dickens	Technical Faculty	George C. Wallace Community College
1988	Linda Parrish	Technical Faculty	George C. Wallace Community College
1989	Myra Woodham	Technical Faculty	George C. Wallace Community College
1990	Dr. Imogene Mixson	Administrator	George C. Wallace Community College
1993	Jacqueline Screws Charles D. Tucker James D. Burchett	Administrator Academic Faculty Technical Faculty	Sparks State Technical College George C. Wallace Community College Alabama Aviation and Technical College
1994	Jane Ann Shannon	Technical Faculty	George C. Wallace Community College
1997	Dr. Jerre Lu Mason Dr. Eva Sasser	Academic Faculty Technical Faculty	George C. Wallace Community College Alabama Aviation and Technical College
2001	Dr. Mike Babb	Administrator	Wallace Community College
2004	Dr. Jim Kinney	Academic Faculty	Wallace Community College

FACULTY AND STAFF AWARDS


Individual	Award
Sally Buchanan	First Place, Newswriting; First Place, College Promotional Video; Second Pl ace, Newswriting; Second Place, News Placement; Third Place Brochure; 2004 Alabama College System Public Relations Association
Vanessa Dickens	2004-05 Who's Who Among America's Teachers Award
Dr. Jim Kinney	2004 Chancellor Award Winner
Kenneth Phillips	2005 Who's Who Among America's Teachers Award
Lisa Sanders	2005 Who's Who Among America's Teachers Award 2005 Alabama Master Teacher Seminar Participant

FACULTY AND STAFF OFFICES HELD

Individual	Office Held
Dr. Brenda Barnes	Member, Admissions and Records Task Force, Department of Postsecondary Education
Frank Barefield	2004 President-Elect, Alabama College System Information Systems Association
Amy Brabham	2005 Executive Committee and Publicity Chair, Training for Business and Industry Network
Lynn Ivey	2004-05 Member, Alabama College Leadership Academy
Betty Roberts	2004 Class of Leadership Dothan Member

FACULTY AND STAFF OFFICES HELD

Individual	Office Held
Dr. Eva Sasser	Member, Alabama College System Workforce Development Task Force for Project QPA
Jacqueline Screws	Executive Board Member, Alabama College System Deans of Student Affairs Association Second Vice-President, Alabama College Association Member, Alabama College System Steering Committee for Project QPA Member, Alabama College System Articulation Oversight Committee
Pricilla Tucker	Awards Committee Chairperson for Alabama Chapter of the American Physical Therapy Association Item Writer for the Federation of State Boards of Physical Therapy Item Writer Reviewer for the Federation of State Boards of Physical Therapy
Cornelia Turner	2004-05 Vice President, Local AEA/ESP Association
Dr. Linda Young	Member, Board of Directors, Alabama Technology Network (1997-present) Community College President Representative, Alabama Workforce Planning Council (2004-present)

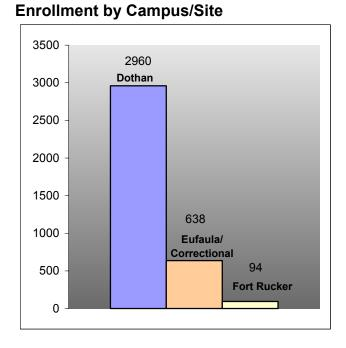


ENROLLMENT

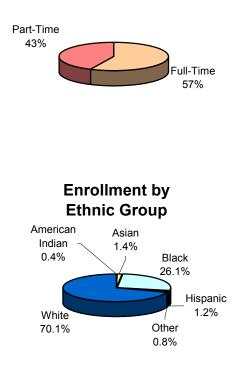
Table of Contents

Snapshot of Student Body	
Enrollment by Program and Area	
Enrollment by Campus	
Gender Enrollment	
Enrollment by Race	
Enrollment by Alabama County of Residence	
Freshmen ACT Compass Results	
Graduates by Program	40
Degrees Conferred	42
Honor Graduates	43
Student Awards	44
Distribution of Grades	
ACS Student Headcount Comparison	49
ACS Selected Student Characteristics	
ACS Student Credit Hour Production Comparison	51
ACS Awards Conferred Comparison	

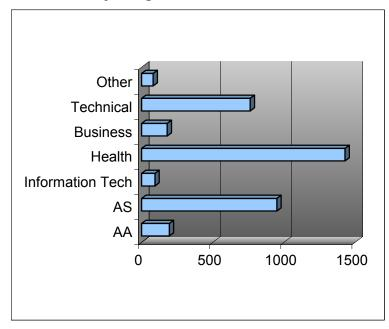
Snapshot of Fall 2004 Student Body

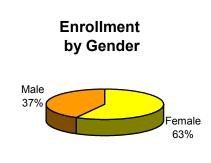


Enrollment by Status



Enrollment by Program Area





ENROLLMENT BY PROGRAM & AREA FALL 2004

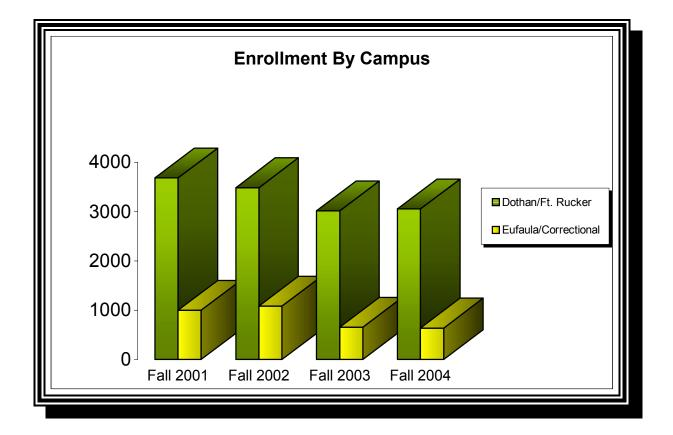
PROGRAMS	TOTAL ENROLLED BY PROGRAM	W = WALLACE S = SPARKS F = FT. RUCKER				
	PROGRAM	*Sparks and Ve			Easte	rling
ALLIED HEALTH EDUCATION		w		S		F
Emergency Medical Services Medical Assisting Medical Assisting- Transcription Medical Assisting- Phlebotomy Medical Radiologic Technology Nursing, Associate Degree Nursing, ADN- Baccalaureate Goal Nursing, Licensed Practical Nursing, Licensed Practical Nursing, LPN/ADN Mobility Nursing, Univ. of AL (BSN) Physical Therapist Assistant Pre-Health Programs Respiratory Therapist Subtotal	44 60 15 17 37 163 34 230 41 26 48 675 39 1429		44 58 15 17 37 161 34 105 39 26 645 39		0 2 0 0 2 0 45 2 0 2 30 0	0 0 0 0 0 0 80 0 0 0 0 0
BUSINESS		W		S		F
Accounting Technology Business Computer Application Office Administration Supervision Management Subtotal	55 20 89 16 180		40 13 51 15		15 7 38 1	0 0 0 0
INFORMATION TECHNOLOGY		w		S		F
Computer Information Science Computer Applications Computer Programming Internet Technology Subtotal	1 29 45 19 94		1 24 39 17		0 5 6 2	0 0 0 0

ENROLLMENT BY PROGRAM & AREA FALL 2004

PROGRAMS	TOTAL ENROLLED BY PROGRAM	W = WALLACE S = SPARKS F = FT. RUCKER *Sparks includes Easterling and Ventress		
TECHNICAL		W	S	F
Air Conditioning/Refrigeration Automotive Body Repair Automotive Technology Cabinetmaking/Carpentry Child Development Cosmetology Cosmetology Instructor Cosmetology Nail Technology Drafting and Design Technology Electrical Technology Industrial Electronics Technology Machine Tool Technology Masonry Plumbing Small Engine Repair Upholstery Welding	48 25 51 63 85 92 1 99 107 99 53 3 43 22 30 5 27	13 0 51 19 58 68 0 5 60 43 47 3 0 0 1 5 23	35 25 0 44 27 15 1 0 47 56 6 0 43 22 29 0 4	0 0 0 9 0 4 0 0 0 0 0 0 0 0 0
Subtotal	763	14/	0	_
	10-	W	S	F
AA AS Undecided Subtotal	195 950 81 1226	187 845 66	8 104 15	0 1 0
Total Credit Enrollment	<u>3692</u>			

Non-credit Enrollment:

Adult Education	593
Short-term Training	54
Corporate & Continuing Ed.	759

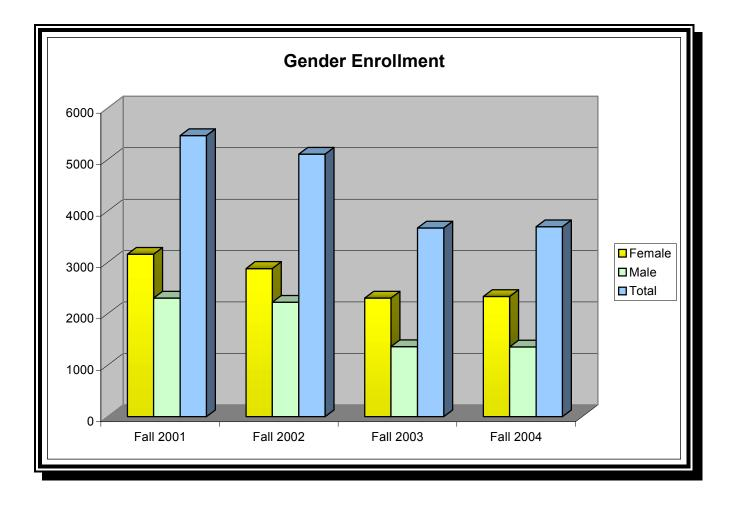


ENROLLMENT BY CAMPUS				
	Fall 2001	Fall 2002	Fall 2003	Fall 2004
Dothan/Ft. Rucker	3952	3485	3017	3054
Eufaula/Correctional	997	1081	648	638
Total	5465*	5106*	3665	3692

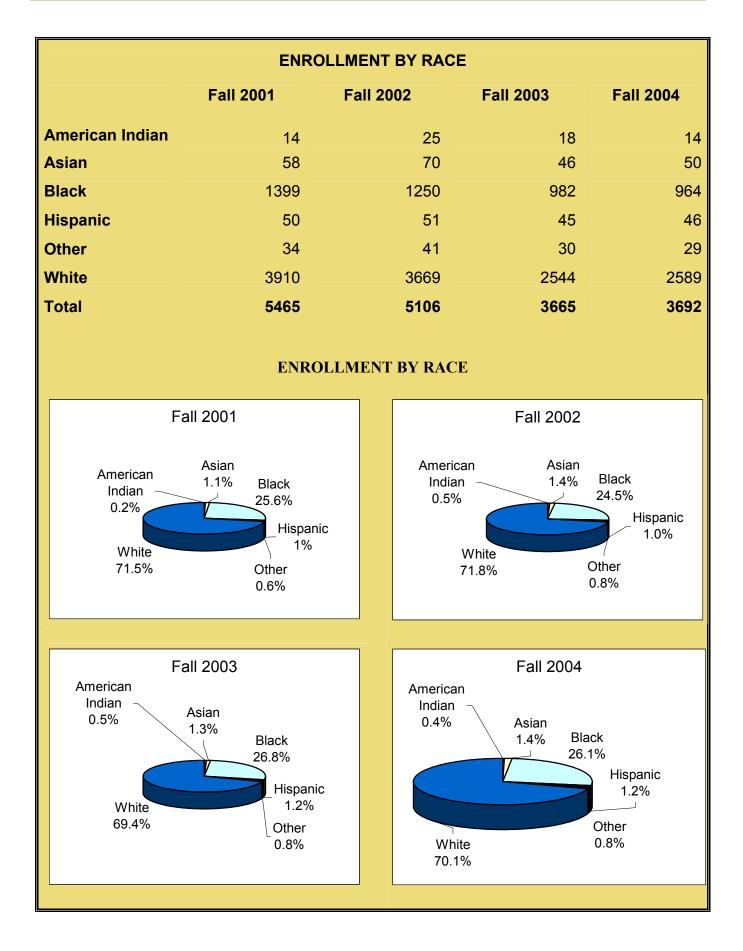
* Includes Ozark and Mobile enrollment:

Fall 2001 = 516 students

Fall 2002 = 540 students



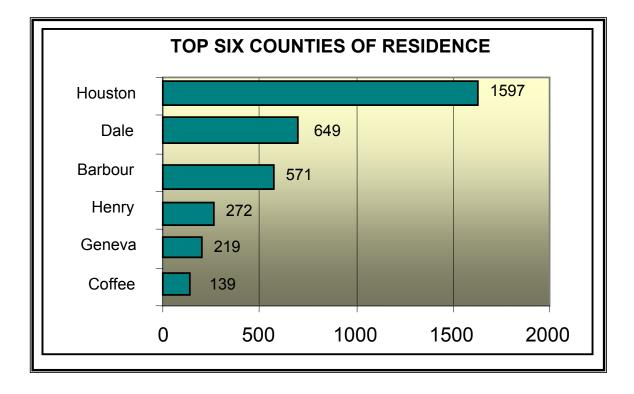
Gender Enrollment				
	Fall 2001	Fall 2002	Fall 2003	Fall 2004
Female	3160	2881	2302	2337
Male	2305	2225	1363	1355
Total	5465	5106	3665	3692



COUNTIES OF RESIDENCE YIELDING HIGHEST ENROLLMENT FALL 2004

(COUNTY AND HEADCOUNT ENROLLED)

AL- BARBOUR	571
AL- BULLOCK	43
AL- COFFEE	139
AL- COVINGTON	11
AL- DALE	649
AL- GENEVA	219
AL- HENRY	272
AL- HOUSTON	1597
AL- PIKE	44
AL- RUSSELL	6
GA- CLAY	8
GA- DECATUR	7
GA- MILLER	5
GA- QUITMAN	12
GA- SEMINOLE	8
FL- BAY	5
FL- HOLMES	28
FL- JACKSON	14



Entering Fall 2004 Freshman ACT Compass Results By High School Attended

(Area High Schools with highest enrollments)

(Results from COMPASS tests taken Summer 2004 and Fall 2004)

High School	# of Students tested	Dev. Eng #	Dev. Eng %	Dev. Rdg #	Dev. Rdg %	Dev. Math #	Dev. Math %
Northview HS	79	20	25%	11	14%	44	56%
Dothan HS	76	14	18%	13	17%	47	62%
Rehobeth HS	34	6	18%	2	6%	20	59%
Carroll HS	29	9	31%	6	21%	23	79%
Eufaula HS	27	4	15%	6	22%	16	59%
Ashford HS	26	9	35%	3	12%	20	77%
Dale County HS	26	5	19%	5	19%	17	65%
Headland HS	23	2	12%	1	4%	5	22%
Abbeville HS	21	7	30%	4	19%	13	62%
Slocomb HS	21	8	38%	2	10%	12	57%
Barbour County HS	16	8	50%	6	38%	10	63%
Enterprise HS	12	4	33%	4	33%	8	67%
Cottonwood HS	10	3	30%	2	20%	6	60%
Geneva County HS	10	3	30%	1	10%	4	40%
Houston Academy	10	0	0%	0	0%	0	0%
Northside Methodist	10	0	0%	1	10%	10	100%
Geneva HS	8	3	38%	0	0%	7	88%
Houston Co. HS	7	1	14%	0	0%	4	57%
Wicksburg HS	7	1	14%	0	0%	3	43%
Emmanuel HS	6	0	0%	0	0%	2	33%
Abbeville Christian	5	1	20%	1	20%	3	60%
Daleville HS	5	1	20%	1	20%	4	80%
Dixie Academy	5	1	20%	1	20%	4	80%
Ashford Academy	4	0	0%	1	20%	3	75%
TOTAL- Listed High Schools	477	110	23%	71	15%	285	60%
TOTAL- All HS students tested	565	137	24%	91	16%	340	60%

GRADUATES BY PROGRAM

SUMMER 2004-SPRING 2005

Degree = Associate of Arts (AA)		17
Degree – Associate of Science (AS)		72
Degree – Associate of Applied Science (AAS)		264
Program		
Program		
Accounting Technology	13	
Air Conditioning/Refrigeration	3	
Automotive Technology	1	
Business Computer Applications	4	
Child Development	12	
Computer Information Science	12	
Drafting and Design Technology	8	
Electrical Technology	16	
Emergency Medical Services	7	
Industrial Electronics Technology	16	
Medical Assisting	10	
Nursing	94	
Office Administration	26	
Physical Therapist	20	
Radiologic Technology	7	
Respiratory Therapist	12	
Supervisory Management	3	

Technical Certificate

Program 199

Auto Body Repair	10
Air Conditioning and Refrigeration	15
Cabinetmaking/Carpentry	8
Cosmetology	36
Drafting and Design Technology	5
Electrical Technology	5
Emergency Medical Services	1
Practical Nursing	88
Masonry	8
Plumbing	11
Welding Technology	2

189

Short Certificate (C26)	51
Program	
Child Development	1
Emergency Medical Services	1
Medical Assisting- Phlebotomy	7
Medical Assisting- Transcription	7
Nail Technology	2
Small Engine Repair	30
Upholstery	3

TOTAL GRADUATES

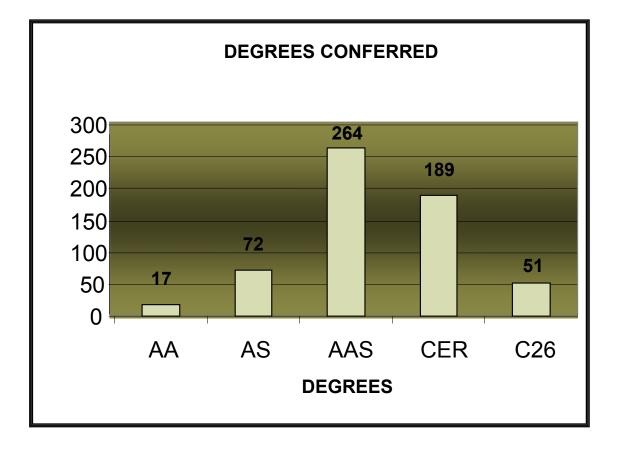
593



WCC DEGREES CONFERRED

(SUMMER 2004-SPRING 2005)

Degrees	Number	% of Graduates
Associate of Arts (AA)	17	2.9%
Associate of Science (AS)	72	12.1%
Associate of Applied Science (AAS)	264	44.5%
Technical Certificate (CER)	189	31.9%
Short Certificate (C26)	51	8.6%
Totals	593	100.0%



HONOR GRADUATES

(SUMMER 2004-SPRING 2005)

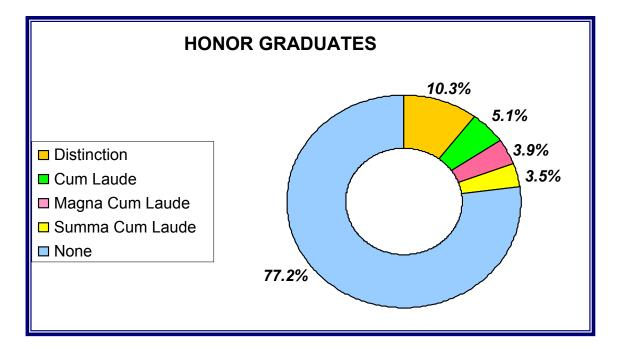
Graduation Honors for Certificates:

• Graduation with Distinction – 3.50 to 4.0 GPA

Graduation Honors for Degrees:

- Graduation with Honor (Cum Laude) 3.50 to 3.69 GPA
- Graduation with High Honor (Magna Cum Laude) 3.70 to 3.89 GPA
- Graduation with Highest Honor (Summa Cum Laude) 3.90 to 4.00 GPA

Honor	Number	% of 593 Total Graduates
Graduation with Distinction Cum Laude Magna Cum Laude Summa Cum Laude	61 30 23 21	10.3% 5.1% 3.9% 3.5%
Totals	135	22.8%



STUDENT AWARDS

Year	Category
	Year

All-Alabama Academic Team

Anthony Sims	2005
Ashley Parrish	2005

All-USA Academic Team Nominees for Junior and Community Colleges-Sparks Campus

Judy Blow	2005
Rebecca Thomas	2005

Alabama Society for Respiratory Care

First Place State Scholars' Bowl Team

Manuela Perez Carol Johnson Paul Dane Teeling *The team will represent Alabama at the national conference in Texas.*

Carol Johnson- Respiratory Therapy Student with the Highest GPA in the State.

James B. Allen Award		
Judy Blow	2005	
Music Awards		
Garrett Branch	2004	Outstanding Soloist – University of Loyola Jazz Ensemble Festival
Casey Kamke	2004	Outstanding Soloist – University of Loyola Jazz Ensemble Festival
Joel Brown	2004	Wallace Community College Handy Jazz Band Award
Corey Childers	2004	Miklos Bencze Voice Scholarship
James Curtis	2004	Outstanding Soloist – Downhome Jazz Festival
Tyler Kirkland	2004	Outstanding Soloist – Downhome Jazz Festival

Phi Theta Kappa International Honor Society

Omega Beta Chapter Vanessa Martz- Five-year Advisor Service Award

Wallace Campus

Laura Alexander Joseph Carroll Paul Clay Elender Dewberry Cynthia Griffin Nancy Hamilton Brenda Hamm Justin Houchin Amanda Jackson Mindy Keeley Jennifer Lane Lillian Lolley Amanda McClendon Valeria Meyers Lacey O'Neal Kasey Rainwater Donna Sheppard Jessica Thornton Robert Whiddon

<u>Sparks Campus</u>

Kimberly Austin Roger Bell Judy Blow Brandon Brinson Mary Belinda Brown Vanessa Ann Corbitt Michael Dole Greg Flippo II Amanda Gandy Nicole Hawkins **Melanie Hicks** Stephanie M. Jensen Courtney Jordan Keenya Lawrence Annie Ruth Northington Lisa Peterson Brittany Scott Mary B. Thomas **Toriano Thomas** Roberta L. Walker Shea Williams

Sharla Andrews Laura Castleman Norris Dansby Robyn Farmer Marilyn Hagler Selena Hamilton Amanda Holland **Becky Hughes** Yukee Jacobs Anna Knighton Barbara Lanton Maenell Marsh Angela McGarvey Jessica Miller Kristian Parrish Stacy Sharon Heather Sims Karen Vinson

Kevin Bell Natasha Blackmon Shauna Bouterse Jennifer Brockman Amber Champion Tammi Jo Dimon Calvin Dunegan, III Yakengie Flowers Renae Greathouse Jessica Hembree Renay B. Hurst Brandon Jordan Crystal Dawn King Keith McKemy Kawanna Parham Gretchen L. Redmon Schuran Stubbs-Johnson **Rebecca** Thomas Vanessa Tracv Matthew Westbrook Kelli Williamson

Vocational Industrial Clubs of America (VICA)


Charles Golden	2001	Masonry, 1 st Alabama
	0004	Masonry, 9 th USA
Mac Bynum	2001	Prepared Speech, 1 st Alabama
Brian Davis	2001	Prepared speech, 6 th USA Auto Body, 1 st Alabama
Adam Chalkley	2001	Internet Technologies, 1 st Alabama
Adam Chalkley	0004	Vice President
Aaron Green	2001	Computer Electronics, 2 nd Alabama
Steve Cunningham	2001	Architectural Drafting, 2 nd Alabama
Solomon Guilford	2001	Job Demonstration Skills, 1 st AL
		Job Demonstration Skills, 3 rd USA
Salim Smith	2001	Job Interview, 2 nd Alabama
	2001	President
Selena Shirah	2001	
Curtis Bynum	2002	Masonry, 1 st Alabama
		Masonry, 6 th USA
Lamanda Miles	2002	Masonry, 2 nd Alabama
Mac Bynum	2002	Prepared Speech, 1 st Alabama
		Prepared Speech, 3 rd USA
Mary Jo Richardson	2002	Auto Body, 3 rd Alabama
Jonathan Halbert	2002	
	2002	Technical Drafting, 2 nd USA
Jeremy Sanders	2003	Masonry, 4 th Alabama
Curtis Bynum	2003	Masonry, 1 st Alabama
	2003	Masonry, 5 th USA
Jeremy Sanders	2004	Masonry, 3 rd Alabama
Billy Grubbs	2005	Masonry, 1 st
Clayton Barnett	2005	Masonry, 2 nd
David Tye	2005	Technical Drafting, 2 nd
		0,

Who's Who Among Students in American Junior Colleges

Judy Blow Vic Daniels Amanda Gandy Renea Greathouse Jennifer Key Dominique King Kathleen Stovall Rebecca Thomas Kelli Williamson Paul Clay Bonnie Marie Conner Olivia Ann Dansby Melissa Renee Faircloth Amanda Susan Holland Haley Leigh Phillips Kurt Russell Sansom Anthony Paul Sims

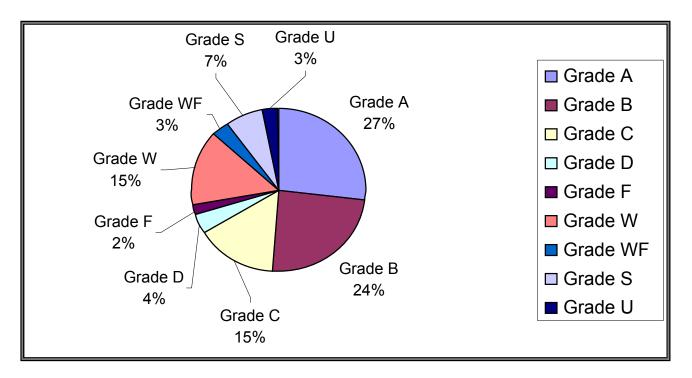
ENROLLMENT 47







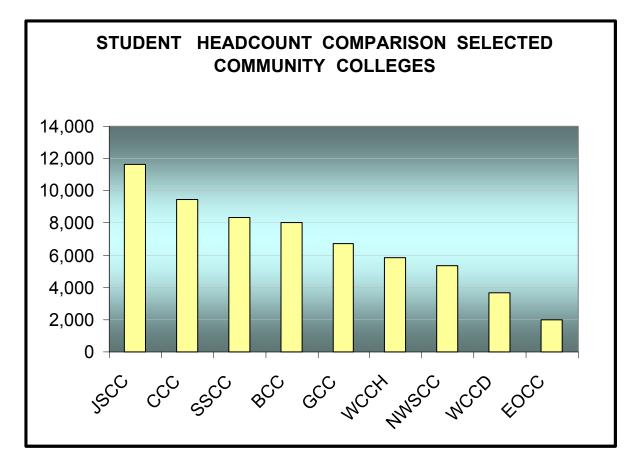
DISTRIBUTION OF GRADES



ALL CAMPUSES FALL 2004

GRADE	NUMBER	PERCENTAGE
Grade A	3544	27%
Grade B	3185	24%
Grade C	2051	15%
Grade D	524	4%
Grade F	327	2%
Grade W	1956	15%
Grade WF	357	3%
Grade S	954	7%
Grade U	368	3%
TOTAL	13266	100%

FALL 2004



FALL 2004 HEADCOUNT COMPARISIONS						
College	Credit	Non-Credit	Total			
Jefferson State Community College	7,168	4,452	11,620			
Calhoun Community College	8,879	593	9,472			
Shelton State Community College	5,966	2,369	8,335			
Bevill Community College	6,449	1,589	8,038			
Gadsden Community College	5,549	1,146	6,695			
Wallace- Hanceville	5,228	609	5,837			
NW Shoals Community College	4,340	991	5,331			
Wallace Community College – Dothan	3,692	0	3,692			
Enterprise-Ozark Community College	1,801	170	1,971			

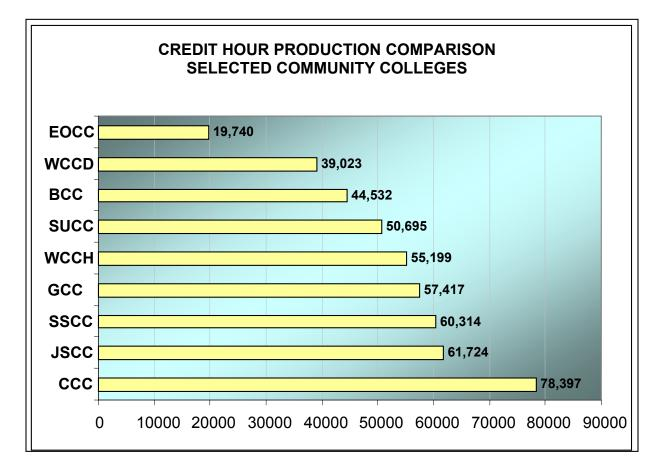
SELECTED STUDENT CHARACTERISTICS

FALL 2004

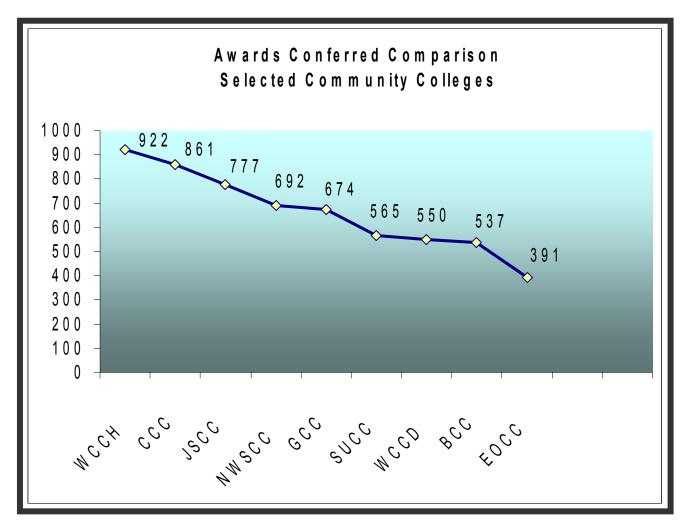
College Name	Full- Time	Part- Time	Corrections	Male	Female	White	Black	Hispanic	Native American	Asian	Total HC
Bevill	2,335	4,114	0	4,291	3,747	6,172	802	44	6	52	8,038
Bishop	2,512	2,139	0	1,523	3,128	1,595	2,813	25	54	68	4,651
Calhoun	3,652	5,227	301	4,014	5,458	6,998	1,803	152	263	147	9,472
Enterprise	1,111	690	0	982	989	1,384	365	65	25	49	1,971
Gadsden	3,016	2,533	97	2,938	3,757	5,185	1,224	100	30	104	6,695
Jefferson State	2,946	4,222	0	4,655	6,965	7,724	2,284	109	24	132	11,620
Northwest - Shoals	2,372	1,968	0	2,336	2,995	4,517	647	48	81	4	5,331
Shelton	3,523	2,443	0	4,079	4,256	5,593	2,268	57	20	79	8,335
Southern Union	2,835	1,726	0	2,063	2,606	3,563	989	46	6	48	4,669
Wallace Dothan	2,099	1,593	180	1,355	2,337	2,589	965	46	14	51	3,692
Wallace Hanceville	3,033	2,195	1	2,179	3,658	5,447	262	48	37	23	5,837
ACS Total	43,857	38,462	2,315	42,886	57,981	68,007	26,399	1,002	828	863	100,867

*Figures above are published on the ACS Web site: <u>www.acs.cc.al.us</u>. *See* Web site for complete listing of ACS data.

FALL 2004



FALL 2004 COMPARISIONS				
College	Credit Hour Production			
Calhoun Community College	78,397			
Jefferson State Community College	61,724			
Shelton State Community College	60,314			
Gadsden Community College	57,417			
Wallace– Hanceville	55,199			
Southern Union Community College	50,695			
Bishop Community College	44,532			
Wallace Community College – Dothan	39,023			
Enterprise-Ozark Community College	19,740			



INSTRUCTIONAL YEAR 2003-2004 COMPARISON						
College	Cert/Dpl	AAS/AAT	AA/AS	Total		
Wallace -Hanceville	223	560	139	922		
Calhoun Community College	255	293	313	861		
Jefferson State Community College	235	338	204	777		
NW-Shoals Community College	216	285	191	692		
Gadsden Community College	313	219	139	674		
Southern Union State	128	215	222	565		
WCC-Dothan	212	254	84	550		
Bishop Community College	245	151	141	537		
EntOzark Community College	109	121	161	391		

DEGREE AND CERTIFICATE PROGRAMS

Table of Contents

Academic Program Inventory	54
Distance Education	56
Health Sciences Certification/Licensure Program	57
Cosmetology/Nail Tech Certification Licensure Program	59







ACADEMIC PROGRAM INVENTORY

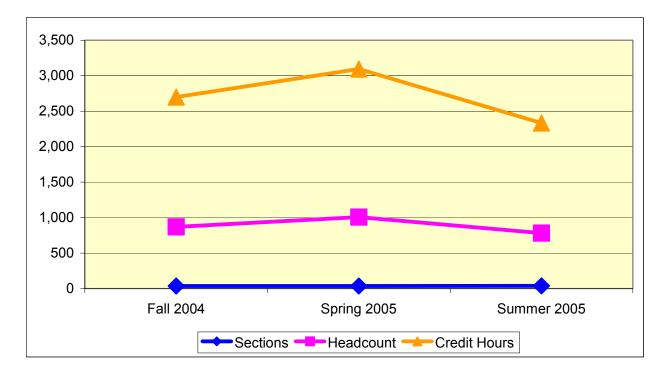
PROGRAMS	CIP CODE	A = ASSO C = CERT S = SHOR	FICATE	_
ALLIED HEALTH EDUCATION	-			
		-		
Emergency Medical Services	51.0904	A	С	S
Medical Assisting	51.0801	А		
Medical Assisting- Transcription	51.0708			S
Medical Assisting- Phlebotomy	51.0801			S
Nursing, Associate Degree	51.1601	A		
Nursing, Practical	51.0806		С	
Physical Therapist Assistant	51.1613	A		
Radiologic Technology	51.0907	A		
Respiratory Therapist	51.0908	A		
BUSINESS				
Accounting Technology	52.0302	Δ	0	
Accounting Technology		A	C C	
Business Computer Application	52.0201	A		
Office Administration	52.0401	A	С	
Supervision Management	52.0101	A	С	
INFORMATION TECHNOLOGY				
Ocean ten lafe mustion Ocio	44.0404	A	0	
Computer Information Science	11.0101	A	С	
Computer Applications	11.0101	A		
Computer Programming	11.0101	A		
Internet Technology	11.0101	A	С	

ACADEMIC PROGRAM INVENTORY

PROGRAMS	CIP CODE	A = ASSO C = CERT S = SHOR	IFICATE	
TECHNICAL				
Air Conditioning/Refrigeration	15.0501	А	С	
Automotive Body Repair	47.0603	-	С	S
Automotive Technology	15.0803	А	С	
Cabinetmaking/Carpentry	48.0703		С	S S
Child Development	20.0201	А	С	S
Cosmetology	12.0403		С	
Cosmetology Instructor	12.0499			S S
Cosmetology Nail Technology	12.0403			S
Drafting and Design Technology	48.0101	А	С	
Electrical Technology	46.0302	А	С	
Industrial Electronics Technology	47.0105	А	С	S
Machine Tool Technology	48.0507	А	C C	S
Masonry	46.0507	_		S
Plumbing	46.0501		С	S S S S S S S
Small Engine Repair	47.0606			S
Upholstery	48.0303		С	
Welding	48.0508		С	

WALLACE COMMUNITY COLLEGE DISTANCE EDUCATION

Wallace Community College offers instruction through the use of the Internet. Students can enroll in an Internet course from anyplace in the world using any computer platform at any time of the day or night. Information and resources can be accessed as long as the student has a computer with an Internet connection. These courses are convenient to students, to instructors, and to the College. Students can register, do coursework, conduct research, and communicate with the instructor via the Internet without having to leave their home or office. Instructors can update course materials with relative ease and provide guidance and support without being confined to a classroom and office hours. This learning process stresses active participation and interaction from both instructors and students. It creates a medium of collaboration, conversation, discussions, exchange, and communication of ideas while extending the boundaries of traditional classroom learning.



WCC DISTANCE EDUCATION Fall 2004-Summer 2005

	CREDIT HOURS	HEAD COUNT	SECTIONS
FALL 2004	2701	869	35
SPRING 2005	3095	1008	37
SUMMER 2005	2332	781	38
TOTAL	8128	2658	110

WALLACE COMMUNITY COLLEGE

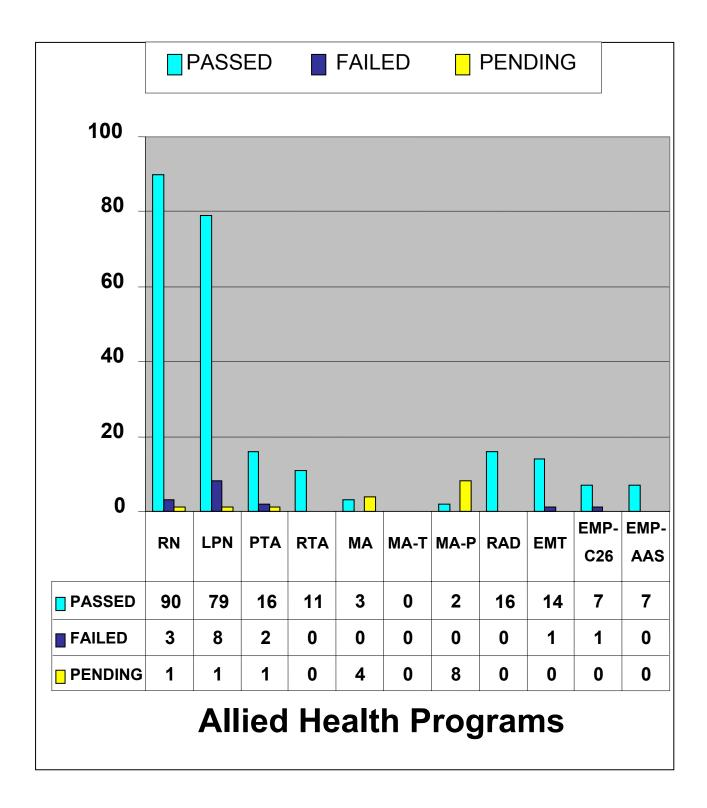
HEALTH SCIENCES 2004-2005 CERTIFICATION/LICENSURE PERFORMANCE CUMULATIVE TOTALS

Program	# Of Graduates	Employed In Field	Passed	Failed	Pending
Associate Degree Nursing (RN)-AAS	94	94	90	3	1
Practical Nursing (LPN)-CERT	88	80	79	8	1
Physical Therapist Assistant-AAS	19	17	16	2	1
Respiratory Therapy-AAS	11	11	11	0	0
Medical Assisting-AAS	7	5	3	0	4
Medical Assisting-Transcription-C26	12	9	n/a	n/a	n/a
Medical Assisting-Phelbotomy-C26	10	9	2	0	8
Medical Radiologic Technology-AAS	16	16	16	0	0
Emergency Medical Services (Basic					
EMT)-C26	15	13	14	1	0
Emergency Medical Services					
(Paramedic)-CERT	8	8	7	1	0
Emergency Medical Services					
(Paramedic)-AAS	7	7	7	0	0

WALLACE COMMUNITY COLLEGE HEALTH SCIENCES 2004-2005 CERTIFICATION/LICENSURE PERFORMANCE CUMULATIVE PERCENTAGES

Program	# Of Graduates	Employed In Field	Passed	Failed	Pending
Associate Degree Nursing (RN)-AAS	94	100%	96%	3%	1%
Practical Nursing (LPN)-CERT	88	91%	90%	9%	1%
Physical Therapist Assistant-AAS	19	89%	84%	11%	5%
Respiratory Therapy-AAS	11	100%	100%	0%	0%
Medial Assisting-AAS	7	71%	43%	0%	57%
Medical Assisting-Transcription-C26	12	n/a	n/a	n/a	n/a
Medical Assisting-Phelbotomy-C26	10	90%	20%	0%	80%
Medical Radiologic Technology-AAS	16	100%	100%	0%	0%
Emergency Medical Services (Basic					
EMT)-C26	15	87%	93%	7%	0%
Emergency Medical Services				12%	
(Paramedic)-CERT	8	100%	88%	1270	0%
Emergency Medical Services				0%	
(Paramedic)-AAS	7	100%	100%	070	0%

HEALTH SCIENCES 2004-2005 CERTIFICATION/LICENSURE PERFORMANCE CUMULATIVE TOTALS

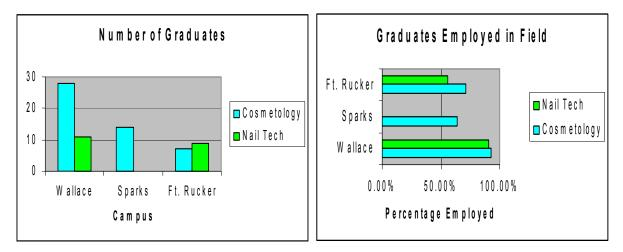


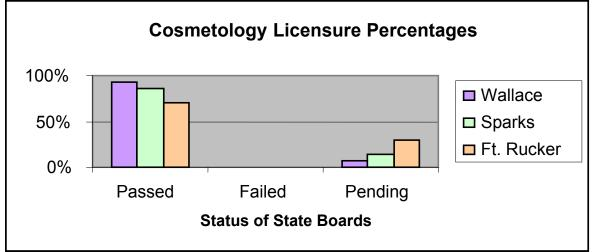
WALLACE COMMUNITY COLLEGE COSMETOLOGY/NAIL TECH 2004-2005 CERTIFICATION/LICENSURE PERFORMANCE CUMULATIVE TOTALS								
Cosmetology # Of Employed Passed Failed Pen Graduates In Field								
Wallace *	28	26	26	0	2			
Sparks **	14	9	12	0	2			
Ft. Rucker **	7	5	5	0	2			
Nail Tech								
Wallace *	11	10	11	0	0			
Ft. Rucker **	9	5	7	0	2			

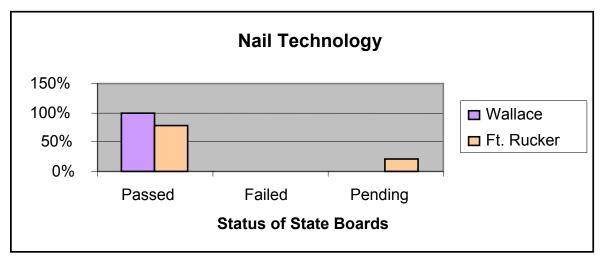
- Figures based on Summer 2004, Fall 2005, Spring 2005 results Figures based on Fall 2004, Spring 2005, Summer 2005 results *
- **

WALLACE COMMUNITY COLLEGE COSMETOLOGY/NAIL TECH 2004-2005 CERTIFICATION/LICENSURE PERFORMANCE CUMULATIVE PERCENTAGES								
Cosmetology # Of Employed Passed Failed Pe Graduates In Field								
Wallace *	28	93%	93%	0%	7%			
Sparks **	14	64%	86%	0%	14%			
Ft. Rucker **	7	71%	71%	0%	29%			
Nail Tech								
Wallace *	11	91%	100%	0%	0%			
Ft. Rucker **	9	56%	78%	0%	22%			

2004-2005 COSMETOLOGY CERTIFICATION/LICENSURE PERFORMANCECUMULATIVE TOTALS








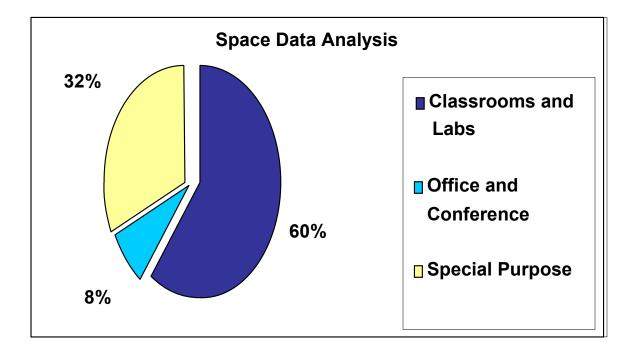
RESOURCES, SERVICES, AND FACILITIES 61

RESOURCES, SERVICES, AND FACILITIES

Table of Contents

Analysis of Space	. 62
WCC Library	. 63
WCC Sports	. 68
Adult Education	. 69
WCC Security Services	. 70





SPACE ASSIGNMENTS

Fall 2004-Spring 2005

SPACE	SQUARE FOOTAGE	% OF SPACE
Classrooms & Labs	341,849	59.8%
Office/Conference	46,070	8.1%
Special Purpose		
CEWD	23,012	4.0%
Gym (Cherry Hall)	32,000	5.6%
Library	14,342	2.5%
Maintenance/Storag	je 34,532	6.0%
Cafeteria	12,243	2.1%
Security	3,024	0.5%
Computer Center	25,352	4.4%
Community Service	10,430	1.8%
Printing	4,362	1.0%
Tech Training	6,252	1.1%
Auxiliary	3,456	0.6%
General Purpose	14,263	2.5%
TOTAL SPACE	571,187	100.00%

WCC Library

The Learning Resources Center System (LRC) provides various resources for students, faculty, and staff members to support college and lifelong learning. LRC System services are provided at all locations including the two campuses, and two sites. LRC facilities are located on the Wallace Campus in Dothan and the Sparks Campus in Eufaula.



The LRC System provides resources in various formats for faculty and students at all locations. Access to LRC System resources is available through the College's Web-based on-line public access catalog-*Voyager*. In addition, the Alabama Virtual Library (AVL), a state supported WEB site of essential periodical and information resources, is accessible on-line. The LRC System also provides access to over 30,000 e-books through the *NetLibrary* database. <u>The Voyager</u>, <u>NetLibrary</u>, and AVL databases are also accessible for College patrons at home through the WCC homepage. The LRC System participates in interlibrary loan services and cooperative agreements with area libraries. In addition to the bound collections, basic reference sources, periodical subscriptions, various media, and electronic and on-line databases are provided for all students including distance learning.

The LRC System houses a collection of approximately 45,000 bound volumes, over 300 media resources, approximately 200 periodical subscriptions, and computers with Internet access. Special collections on the Wallace Campus include the Teacher's Collection, the Children's Book Collections, and an Alabama Collection.

LRC identification cards are required to checkout materials and may be obtained at the circulation desks. Also, Alabama Virtual Library (AVL) cards, which provide home access to the AVL, are available for faculty, staff, and students. Students participate in an orientation program designed to assist them in using LRC resources to enhance learning and research opportunities. In addition, a Research Skills class is taught by the librarians at the request of the individual instructors. Computers, microfiche readers and printers, photocopiers, and viewing and listening centers are available for patron use.

LRC Sy	LRC System Resources by Site							
Site	Curriculum/Collection Emphasis	Bound Volumes	Current Periodicals	Media and On-Line Databases	Other Services			
Wallace Campus	General Academic (67%) Technical (33)%	36,572	170	AVL Multi-Databases, CD/DVD/Video Collection, Internet, netLibrary, Voyager, ProQuest Nursing	Bibliographies, Laminating, Photocopy, Typewriter, Media, and Scanner			
Sparks Campus	General Academic (33%) Technical (67%)	5,743	25	AVL, American Leaders, Internet, Multi-Databases, National Geographic, Voyager, World Leaders	Bibliographies, Laminating, Photocopy, Scanning, Typewriters			

LRC SYSTEM USAGE STATISTICS FIVE YEAR TRENDS CHART

LRC CIRCULATION TRANSACTIONS

BOOKS

	2000-01 *	2001-02	2002-03	2003-04 **	2004-2005
Dothan	966	851	1,586	1,325	1,125
Ozark	333	339	296	NA	NA
Mobile	24	114	139	NA	NA
Sparks	425	539	545	324	591
TOTAL	1,748	1,843	2,566	1,649	1,716

MEDIA SOFTWARE

	2000-01 *	2001-02	2002-03	2003-04 **	2004-2005
Dothan	242	400	325	459	225
Ozark	276	169	178	NA	NA
Mobile	381	234	429	NA	NA
Sparks	98	106	347	201	281
TOTAL	997	909	1,279	660	506

PERIODICALS

	2000-01 *	2001-02	2002-03	2003-04 **	2004-2005
Dothan	1,154	1,621	173	N/A	NA
Ozark	NA	NA	N/A	NA	NA
Mobile	NA	NA	N/A	NA	NA
Sparks	NA	NA	N/A	N/A	NA
TOTAL	1,154	1,621	173	N/A	NA

RESERVE MATERIALS

	2000-01 *	2001-02	2002-03	2003-04 **	2005-2006
Dothan	578	487	204	308	395
Ozark	NA	25	22	NA	NA
Mobile	NA	NA	80	NA	NA
Sparks	15	214	83	33	109
TOTAL	593	726	389	341	504

TOTAL

	2000-01 *	2001-02	2002-03	2003-04 **	2004-2005
Dothan	2,940	3,359	2,268	2,092	1,745
Ozark	609	533	496	NA	NA
Mobile	405	348	648	NA	NA
Sparks	537	859	875	558	981
TOTAL	4,491	5,099	4,287	2,650	2,726

(Year runs August through July)

FIVE YEAR TRENDS CHART

LRC REFERENCE TRANSACTIONS

DIRECTIONAL ASSISTS

	2000-01 *	2001-02	2002-03	2003-04 **	2004-2005
Dothan	2,143	2,530	3,717	2,946	3,840
Ozark	1,015	1,003	915	NA	NA
Mobile	97	408	412	NA	NA
Sparks	2,042	4,360	7,524	2,271	3,103
TOTAL	5,297	8,301	12,568	5,217	6,943

INFORMATIONAL ASSISTS

	2000-01 *	2001-02	2002-03	2003-04 **	2004-2005
Dothan	398	303	269	129	125
Ozark	534	925	845	NA	NA
Mobile	29	195	213	NA	NA
Sparks	60	550	154	1637	1825
TOTAL	1,021	1,973	1,481	1,766	1,950

INTERLIBRARY LOANS

	2000-01 *	2001-02	2002-03	2003-04 **	2004-2005
Dothan	8	4	4	6	12
Ozark	26	4	1	NA	NA
Mobile	0	2	0	NA	NA
Sparks	2	38	7	NA	NA
TOTAL	36	48	12	6	12

INTRALIBRARY LOANS

	2000-01 *	2001-02	2002-03	2003-04 **	2004-2005
Dothan	NA	111	104	40	53
Ozark	NA	59	25	NA	NA
Mobile	NA	0	14	NA	NA
Sparks	NA	50	78	28	40
TOTAL	NA	220	221	68	93

IOTAL					
	2000-01 *	2001-02	2002-03	2003-04 **	2004-2005
Dothan	2,549	2,948	4,094	3,121	4,030
Ozark	1,575	1,991	1,786	NA	NA
Mobile	126	605	642	NA	NA
Sparks	2,104	4,998	7,763	3,936	4,968
TOTAL	6,354	10,542	14,285	7,057	8,998

TOTAL

FIVE YEAR TRENDS CHART

<u>LRC PATRON USAGE</u> (Includes patrons entering the LRC for any purpose)

Dothan	2000-01 *	2001-02	2002-03	2003-04 **	2004-2005
Day	21,163	22,579	18,607	21,447	31,631
Night	4,933	4,143	4,080	4,038	5119
Total	26,096	26,722	22,687	25,485	36,750
Ozark	2000-01 *	2001-02	2002-03	2003-04 **	2004-2005
Day	8,372	12,030	11,880	NA	NA
Night	245	NA	N/A	NA	NA
Total	8,617	12,030	11,880	NA	NA
Mobile	2000-01 *	2001-02	2002-03	2003-04 **	2004-2005
Day	692	5,090	5,310	NA	NA
Night	NA	NA	N/A	NA	NA
Total	692	5,090	5,310	NA	NA
Spark s	2000-01 *	2001-02	2002-03	2003-04 **	2004-2005
Day	8,998	12,286	9,459	8,052	12,448
Night	2,339	7,101	5,122	5,090	6,632
Total	11,337	19,387	14,581	13,142	19,080
Grand Total	46,742	63,229	54,458	38,627	55,830

CLASS USAGE

	2000-01 *	2001-02	2002-03	2003-04 **	2004-2005
Dothan	98	81	116	62	61
Ozark	19	23	28	NA	NA
Mobile	10	13	142	NA	NA
Sparks	41	90	96	74	42
TOTAL	168	207	382	136	103

REGISTERED USERS

Dothan	2000-01	2001-02	2002-03	2003-04 **	2004-2005
LRC Cards	NA	NA	NA	524	822
AVL Cards	NA	NA	NA	457	468
TOTAL			1000	981	1,290
Eufaula					
LRC Cards	NA	NA	NA	197	205
AVL Cards	NA	NA	NA	197	205
TOTAL			850	394	410
GRAND TOTAL			1,850	1,375	1,700

FIVE YEAR TRENDS CHART

LRC DATABASE USAGE

	2000-01*	2001-02	2002-03	2003-04 **	2004-2005
netLibrary	NA	NA	750	855	1,311
Alabama Virtual Library (Remote accesses)	NA	NA	NA	3,226	2,549
TOTAL	NA	NA	750	4,081	3,860

TOTAL BOOK COLLECTION

Dothan Books	2000-01*	2001-02	2002-03	2003-04 **	2004-2005
Added	1,637	945	1,475	650	554
Weeded	0	534	2,645	3,578	71
Eufaula Books					
Added	2,310	392	268	243	214
Weeded	0	0	0	0	0
TOTAL BOOK COLLECTION	46,144	46,947	46,045	43,360	44,057

TOTAL MEDIA COLLECTION

Dothan Media	2000-2001	2001-2002	2002-2003	2003-2004	2004-2005
Added	9	118	144	29	315
Weeded	0	0	0	0	223
Eufaula Media					
Added	18	20	275	6	28
Weeded	0	0	0	0	0
TOTAL MEDIA COLLECTION	1,650	1,788	2,207	**1,242	1,362

* WCC and Sparks Technical College merged.
** WCC and Ozark Aviation Campus and Mobile Aviation Center separated.

WALLACE COMMUNITY COLLEGE SPORTS



Governors Baseball

The 2005 Governors had a 28-25 record and were 15-13 in conference play. The Governors hosted the state tournament at Westgate Park in Dothan May 14-19.

Govs player Greg Gilbert was honored as Academic All-American, an award granted to athletes who maintain a GPA of 3.6 or higher.

Members of the 2005 Governors include Judson Campbell, Brent Hardy, Brandon Ward, Jeremy Williams, Matt Davis, Justin Sims, Ben Shelley, K.R. Eaton, Eric Hassen, Kent Guillot, Ryan Star, Bubba Frichter, Justin Jameson, Chris Corley, Gene Novak, Greg Gilbert, Doug Hardman, Daniel Joiner, Daniel Harrington, Jonathan Clark and Tyler Starling.

Lady Governors Softball

The 2005 Lady Governors finished the season with a 47-6 record and were ranked 8th in the nation. The 2005 Lady Govs won the Sherrill Hicks Invitational Tournament for the 5th consecutive year.

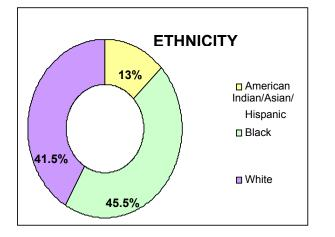
Lady Govs playersTerri Rodgers, Mallory Benak, Candace Sheperd, and Kesha Bedsole were honored as Academic All-American, an award granted to athletes who maintain a GPA of 3.6 or higher.

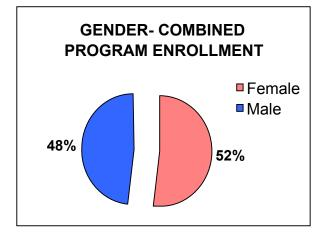
Blair Potter, Lady Govs pitcher, was voted the Alabama Athlete of the Year by the Alabama Sports Writers Association, the highest honor for an athlete of the Alabama Community College Conference. Potter is the first Wallace College athlete to win the annual award. Potter was also named Southern Division Player of the Year, All-Region and All-Tournament (state) this season. Potter signed with The University of Alabama to become the first left-handed pitcher in UA softball history.

The 2005 Lady Govs include Rachel Pittman, Amy Shaw, Stephanie Fountain, Terri Rodgers, Valerie Staub, Holly Elliott, Mallory Benak, Cary Walker, Candace Shephard, Cathleen Riley, Kesha Bedsole, Janiera Santiago, Alyse Hutchinson, Amanda Gatlin, Blair Potter, Anna Tew, Courtney Davis, and Chris Smith (manager).

Adult Education
2004-2005

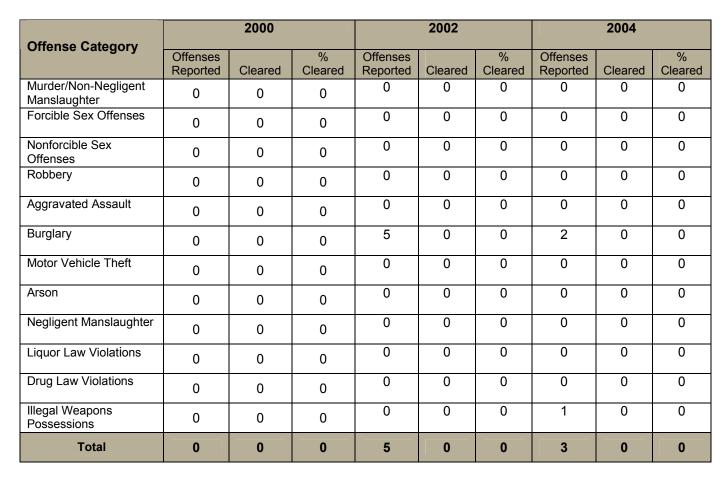
Categories	Number	Percent	Categories	Number	Percent
Age of Students			Ethnic Background		
16-18 Years	268	25%	Asian/Hispanic/Indian	136	13%
19-24	323	31%	Black	480	45.5%
25-44	345	33%	White	438	41.5%
49-59	94	9%	Total	1054	100%
60+	24	2%			
Total	1054	100%			
Gender			Class Type		
Female	553	52%	Adult Education	845	80%
Male	501	48%	Family Literacy	18	2%
Total	1054	100%	Workplace	0	0%
			English/Second	113	11%
			Language	78	7%
			Literacy	1054	100%
			Total		
Program Size			Educational		
Class Sites	12		<u>Completers</u>	39	75%
Classes	26		Obtained GED	13	25%
Employees	36		Higher Education	52	100%
Students Served	1054		Total		
			Economic Completers		
				Not	Not
			Gained Employment	Measured	Measured
				Not	Not
			Retained Employment	Measured	Measured
				Not	Not
			Removed Public Assist	Measured	Measured





WALLACE COMMUNITY COLLEGE SECURITY SERVICES

The mission of Wallace Community College Security Services is to provide for the overall safety and security of the College community and properties. The mission encompasses the protection of all persons, property, and the maintenance of an orderly environment. The department is a support function created to facilitate the general educational mission of the College.



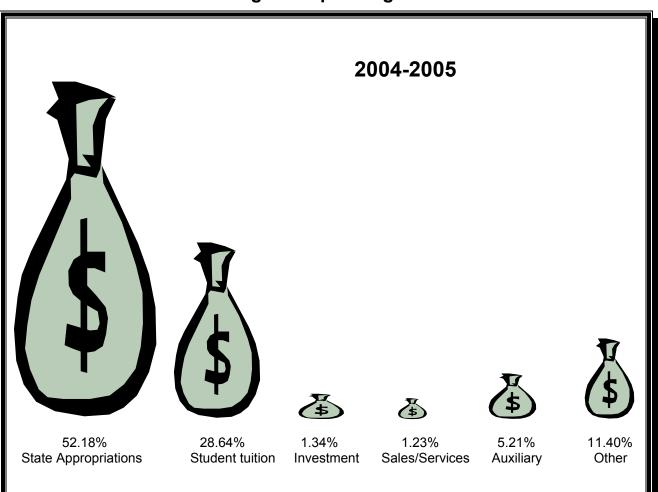
Wallace Community College Crime on Campus

BUDGET AND FINANCIAL INFORMATION

Table of Contents

Operating/Non Operating Revenues	72
Operating Expenditures	. 73
Total Revenue Sources	. 74
Foundation Voluntary Support	. 75
Foundation Total Assets	. 77
Sources of Foundation Gifts	. 78
Financial Aid Awards By Campus	. 79
Student Financial Aid By Campus	. 80






Total Budgeted Operating Revenues

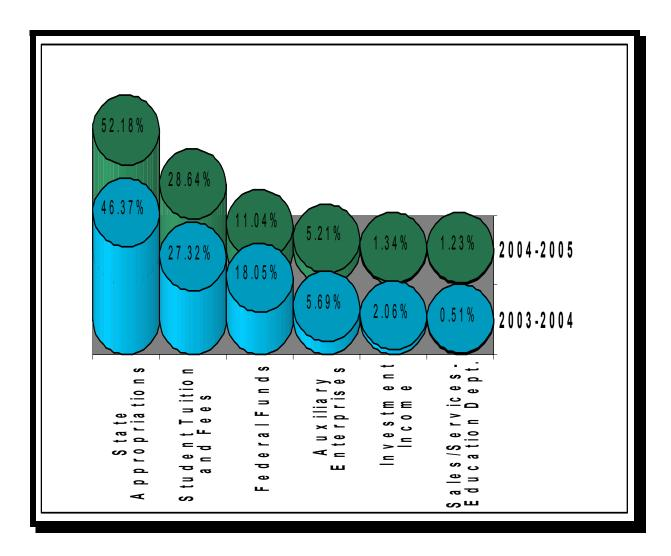
	2002-2003		2003-2	2004	2004-2005		
Category	Amount	%	Amount	%	Amount	%	
		of Total		of Total		of Total	
State Appropriations	\$15,872,479	49.45%	\$13,316,579	46.37%	\$15,326,365	52.18%	
Student Tuition & Fees	\$5,672,690	17.67%	\$7,845,212	27.32%	\$8,411,612	28.64%	
Investment Income	\$322,635	1.01%	\$590,290	2.06%	\$395,000	1.34%	
Grants and Contracts	\$8,371,534	26.09%	0	0%	0	0%	
Sales/Services of	\$47,517	.15%	\$146,619	.51%	\$360,145	1.23%	
Educational Activities	v , v		• • • • • • • •		<i>\</i> \\\\\\\\\\\\\		
Auxiliary Enterprises	\$1,403,824	4.37%	\$1,635,000	5.69%	\$1,530,000	5.21%	
Other	\$405,331	1.26%	\$5,182,379	18.05%	\$3,349,937	11.40%	
Total	\$32,096,010	100%	\$28,716,079	100% %	\$29,373,059	100%	

Operating Expenditures



	2002-2003		2003-2	004	2004-2005		
Category	Amount	% of Total	Amount	% of Total	Amount	% of Total	
Instruction	\$11,936,994	43.29%	10,488,260	42.22%	\$11,526,135	45.53%	
Training for Business/Industry	\$667,476	2.42%	405,813	1.63%	* Included in instruction	*	
Public Service	\$0	0%	\$0	0%	\$0	0%	
Academic Support	\$1,019,692	3.70%	933,240	3.76%	\$1,015,074	4.01%	
Student Services	\$3,814,186	13.83%	3,086,132	12.42%	\$3,699,218	14.61%	
Institutional Support	\$3,237,969	11.74%	3,415,380	13.75%	\$3,705,327	14.64%	
Operation & Management	\$2,625,073	9.52%	3,002,731	12.09%	\$2,166,060	8.56%	
Scholarships & Fellowships	\$4,272,689	15.50%	3,509,860	14.13%	\$3,201,260	12.65%	
Total *	\$27,574,079	100%	\$24,841,416	100%	\$25,313,074	100%	

*Totals do not include Auxiliary Enterprises expenses

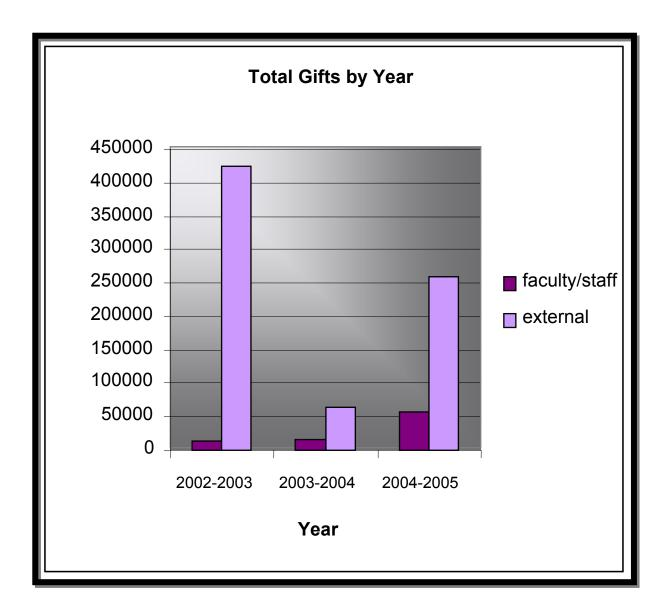


TOTAL REVENUE SOURCES

PERCENT OF TOTAL BUDGETED REVENUE

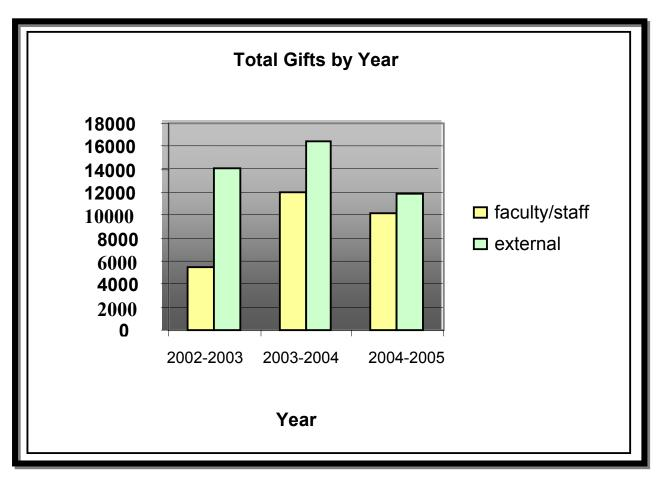
SOURCES OF REVENUE	2003-2004	2004-2005	
State Appropriations	46.37%	52.18%	
Student Tuition & Fees	27.32%	28.64%	
Federal Appropriations	18.05%	11.40%	
Auxiliary Enterprises	5.69%	5.21%	
Investment Income	2.06%	1.34%	
Sales/Services-Education	0.51%	1.23%	
Total	100%	100%	





Sources of Gifts by Fiscal Years

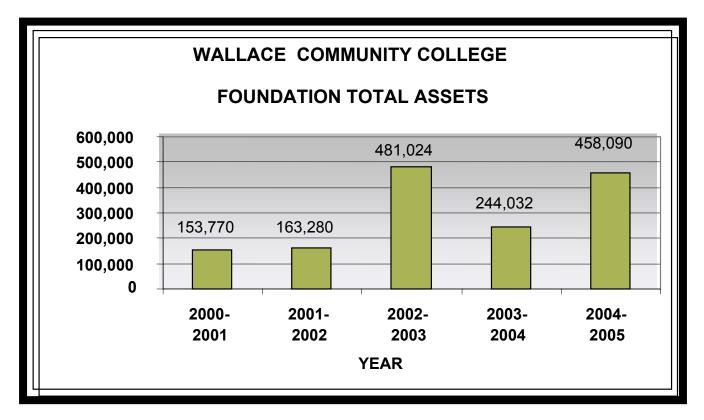
Source	2001-2002	2002-2003	2003-2004	2004-2005
Faculty/Staff	10,065	14,798	16,315	56,897
External	63,742	425,358	63,197	260,438
Totals	73,807	440,156	79,512	317,335

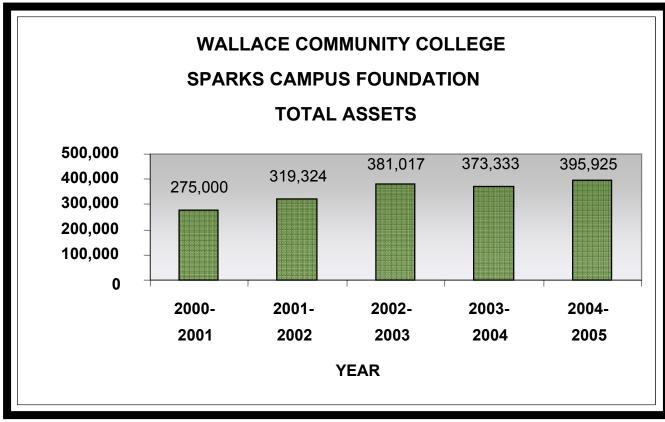


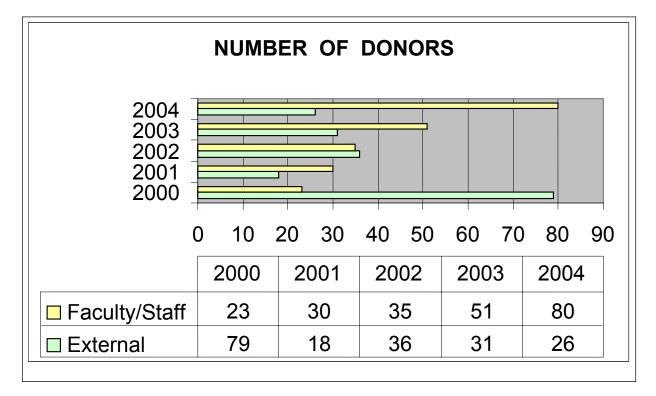
WALLACE COMMUNITY COLLEGE SPARKS CAMPUS FOUNDATION VOLUNTARY SUPPORT

Sources of Gifts by Fiscal Year

Source	2001-2002	2002-2003	2003-2004	2004-2005
Faculty/Staff	NA	5,475	12,032	10,200.50
External	NA	14,097	16,466	11,905.00
Totals	NA	19,572	28,498	22,105.50

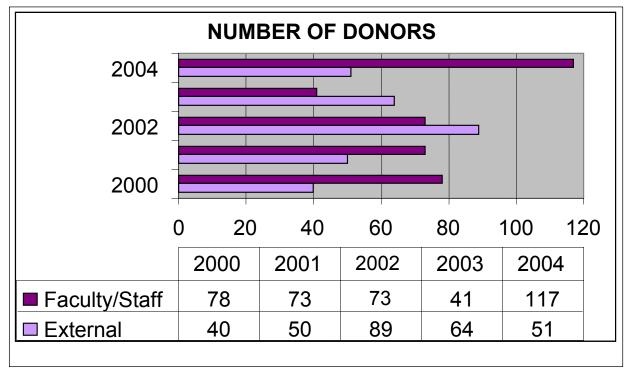






WALLACE COMMUNITY COLLEGE SPARKS CAMPUS FOUNDATION

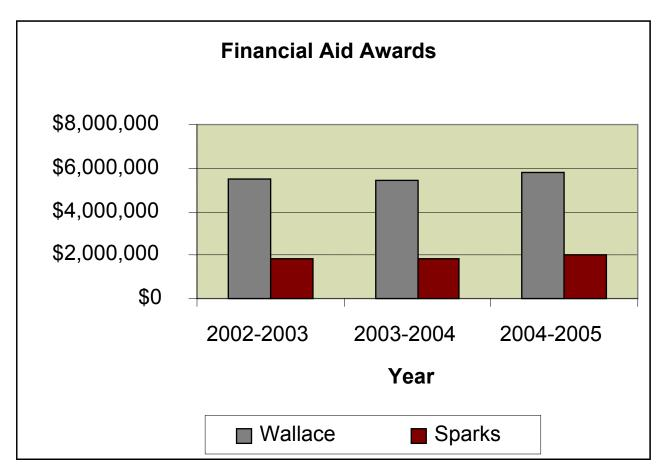
WALLACE COMMUNITY COLLEGE FOUNDATION



	WALLACE		SPA	RKS	TOTALS	
	Amount	Percent	Amount	Percent	Amount	Percent
2002- 2003	\$5,487,939	60%	\$1,824,305	20%	\$9,103,801*	100%
2003- 2004	\$5,424,412	75%	\$1,830,831	25%	\$7,255,243	100%
2004- 2005	\$5,783,127	74%	\$2,040,272	26%	\$7,823,399	100%

FINANCIAL AID AWARDS BY CAMPUS 2002-2005

*Includes Aviation Campus amount of \$1,791,557 (20%).



STUDENT FINANCIAL AID BY CAMPUS 2004-2005

	Wallace/Ft. Rucker Sparks/ Correctional				Total	
Aid Type	No.	Amount	No.	Amount	Total No.	Total Amount
Pell Grants	1706	\$3,135,035	41	4 \$814,264	2,120	\$3,949,299
SEOG	306	145,902	8	6 42,354	392	\$188,256
Federal Work Study	87	131,839		6 3,600	93	\$135,439
State Funded Grants and Scholarships	643	1,313,740	19	5 380,474	838	\$1,694,214
Externally Funded Grants and Scholarships	709	1,056,613	17	8 168,836	887	\$1,225,449
Prison Waivers Easterling Ventress			23 10		230 100	\$431,411 \$189,333
Total	3,451	\$5,783,129	1,20	9 \$2,030,273	4,660	\$7,813,401

