
Wallace Community College Fall Facts Fall Semester 2011

Headcount Enrollment - Credit		
Headcount FTE	4,950 3,289	

Student	Demographics	
Student	Demographics	

<u>Gender</u>		
Male	1,654	33.4%
Female	3,296	66.6%
<u>Age</u>		
Under 18	243	4.9%
18 to 24	2,644	53.4%
25 to 34	1,071	21.6%
35 to 49	795	16.1%
50 and up	197	4.0%

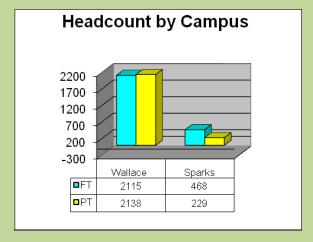
Ethnicity: (Non-Hispanic 4,877/Hispanic 73) White 3,146 63.6% 1,632 Black 33.0% Asian 40 0.8% American Indian 11 0.2% 44 0.9% Multi-Racial 77 1.5% Other



Enrollment Chara	acteristics - Headcount	
Wallace Campus	· · · · · · · · · · · · · · · · · · ·	83.6%
Sparks Campus	697	14.0%
High Schools	117	2.4%
Transfer Program		28.9%
Career/Tech Prog		23.6%
Health Sciences	870	17.6%
Pre-Health Scien		24.8%
Undeclared	254	5.1%
Audit Only	4	
Audit Only	1 61	
Remedial Only	01	
Credit Enrollment	<u> </u>	
Full-time Student	s 2,583	52.2%
Part-time Studen		47.8%
	,	
First-time Freshm	nen 1,208	24.4%
Other Freshmen	1,713	34.6%
Sophomores	1,762	35.6%
Not Classified	267	5.4%
Credit Hour Prod	uction	
Wallace Campus		84.0%
Sparks Campus	7,550	15.3%
High Schools	369	.7%
Total	49,335	100%
N 0 111 1	. = 11	
Non-Credit Head	count Enrollment*	
Adult Education		678
Adult Education	ooo and Industry (TDI)	0.0
	ness and Industry (TBI)	49
Continuing Educa	alion	49
Work Keys Job A	ssessments*	
WORK INC. 3 JUD A	100C00IIIGIIIO	
Profiles Conducte	ed	0
Individual Assess		289
marriadar / 10000c		
*Summer 2011		

Enrollment Headcount Summary by County

Houston	2,283	46.1%
Dale	790	16.0%
Barbour	668	13.5%
Henry	399	8.1%
Geneva	272	5.5%
Coffee	152	3.0%



Enrollment Summary by Top 8 High Schools

Dothan HS	385	7.8%
Northview HS	364	7.4%
Eufaula HS	281	5.7%
Rehobeth HS	254	5.1%
Carroll HS	203	4.1%
Ashford HS	190	3.8%
Headland HS	167	3.4%
Dale County HS	127	2.6%

WCC	Personnel	
(data	as of 09/21/2011)	

Full-time Faculty Part-time Faculty	130 159
Full-time Staff Part-time Staff	122 100
Total	511

Enrollment by Program			
PROGRAM NAME	FT	PT	Cr. Hr.
Transfer AA	80	29	1287
Transfer AS	790	496	13662
Undeclared Degree	6	248	995
ADN	67	314	3123
Air Cond/Repair	22	44	528
Auto Body & Repair	12	0	179
Automotive Technology	31	9	441
BSN-University of AL	2	35	206
Business Technologies			
Accounting Technology	26	14	427
Bus. Computer Applications	11	9	189
Office Administration	41	29	671
Supervisory Management	22	27	464
Cabinetmaking	26	9	342
Carpentry	2	5	49
Child Development	60	46	1092
Computer Science	53	27	849
Cosmetology	81	27	1293
Criminal Justice	89	35	1359
Drafting Technology	40	24	681
Electrical Tech. (Prison)	16	1	195
EMS/EMP	28	28	635
Industrial Sys. Tech.			
Nuclear Technology	29	42	706
Electrical Technology	19	42	515
Industrial Sys. Technology	28	14	432
Practical Nursing	82	96	1768
Pre-Health Science	658	567	12733
Masonry (Prison)	25	5	330
Medical Assistant	73	54	1254
Nail Technology	8	0	96
Physical Therapist Asst	29	22	519
Plumbing	12	6	198
Radiologic Technology	18	27	523
Respiratory Therapist	32	0	456
Small Engine Repair	14	19	321
Welding	51	17	817

FT = Full-time Student Headcount PT = Part-time Student Headcount


Cr. Hrs. = Credit Hours Enrolled

Prepared by

Frank Barefield
Director, Institutional Research
Wallace Community College
1141 Wallace Drive
Dothan, AL 36303-9234

1-800-543-2426

www.wallace.edu



www.wallace.edu

Fall Facts Fall Semester 2011

(data as of 09/21/2011)

Credit Student Enrollment Summary

Head Count	4,950
Credit Hours Produced	49,335
Full-time Equivalent Enrollment (FTE)	3,289
Average Number of Hours Taken	9.96

(For Internal Use Only)